## CSCI Report CSCI - Student OPT IN

Organization: Central Elementary School

School Year: 23-24

Run: CSCI Administration

Response Rates: Staff = 86.1% (responses: 62 / Total Population: 72) • Family = 34.2% (responses: 113 / Total Population: 330)

Domain	Dimension	Question	Respondent	Responses	Dimension Median	Item Median	Response Distribution		
				*There must be 10 or more	responses to dis	play this dat	ta.		
DOMAIN: S	AFETY Y								
			Staff	62	3.8				
			Family	112	4.0				
		These next questions ask about the rules at your child's school that are in for all students to follow. Think about your experience in your child's schoo describes how much you agree or disagree with each statement. If you do Not Apply".	l as you read each s	tatement below. Then, se	lect the option th	at best			
		The rules at my child's school are reasonable.	Family	112		4.0	Strongly Agree Agree Agree	gree a Little Disagree Strongly Disagree N/A - Does Not Apply	
							Strongly Agree		47.3%
							Agree		46.4%
							Agree a Little	5.4%	
							Disagree	0%	
							Strongly Disagree	0.9%	
							N/A - Does Not Apply	0%	

30%

40%

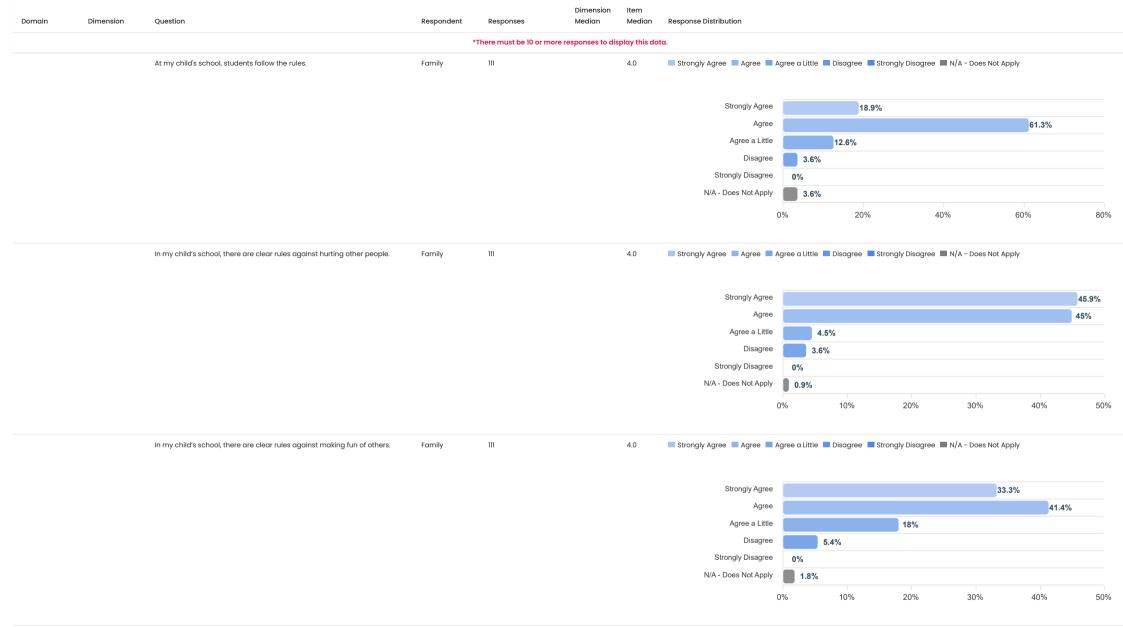
50%

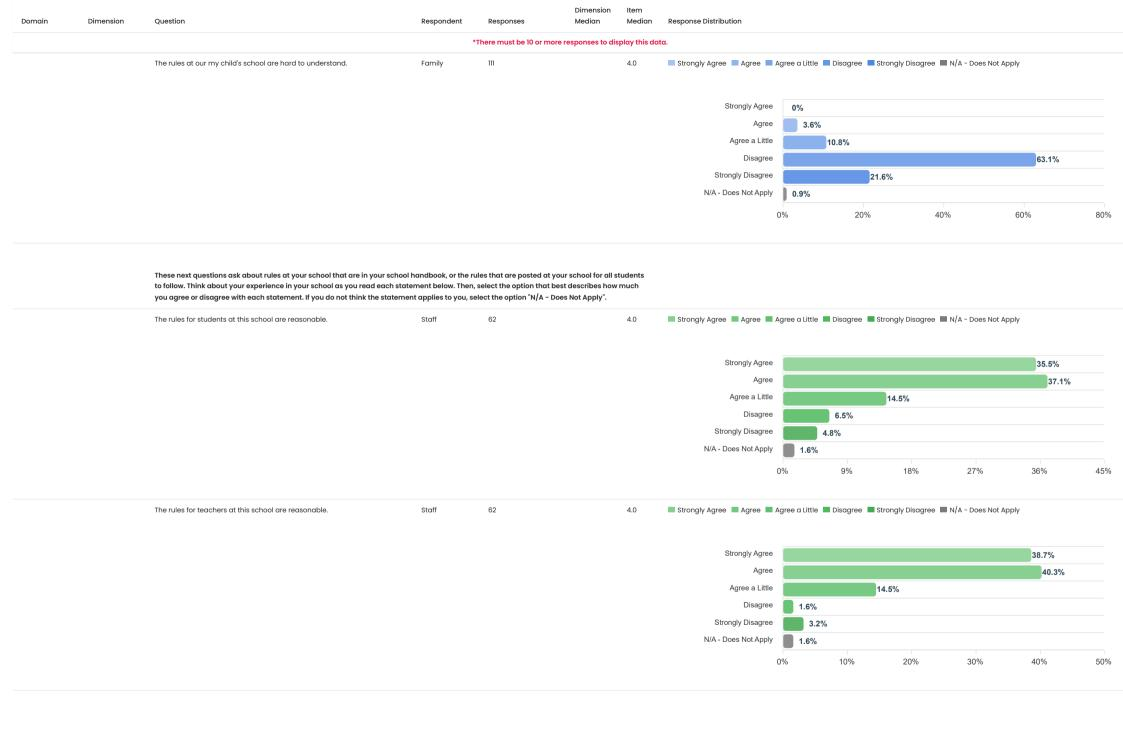
0%

10%

20%

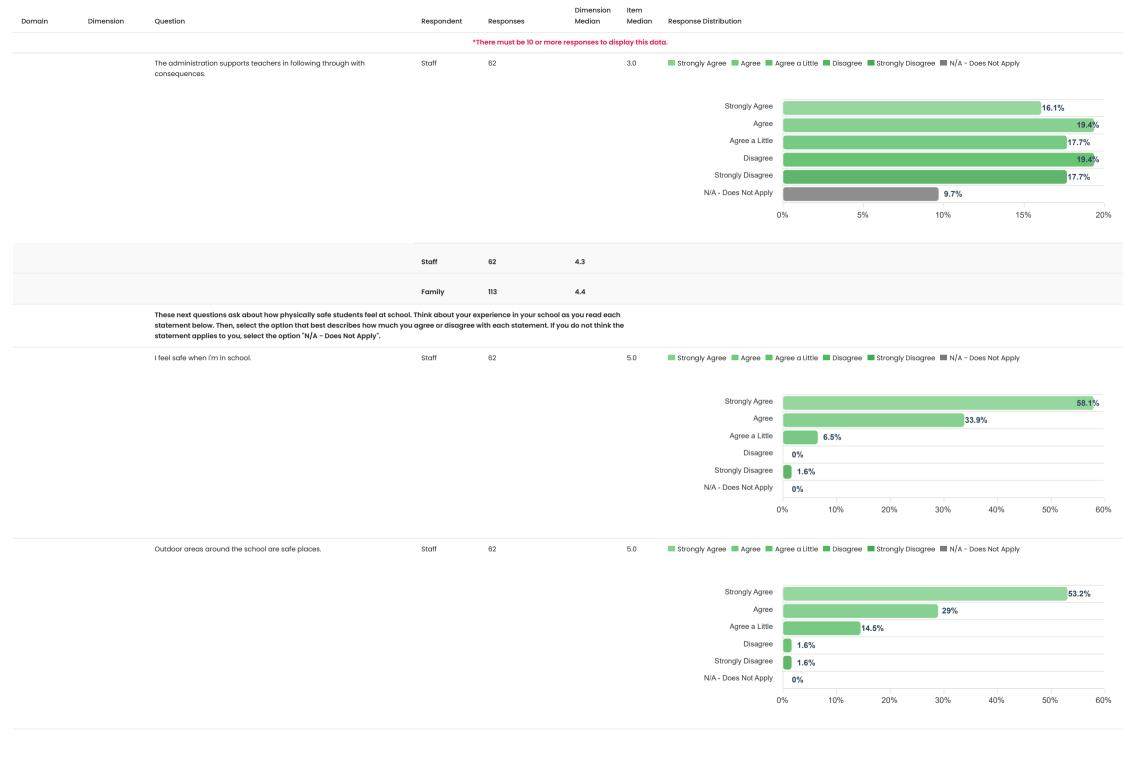




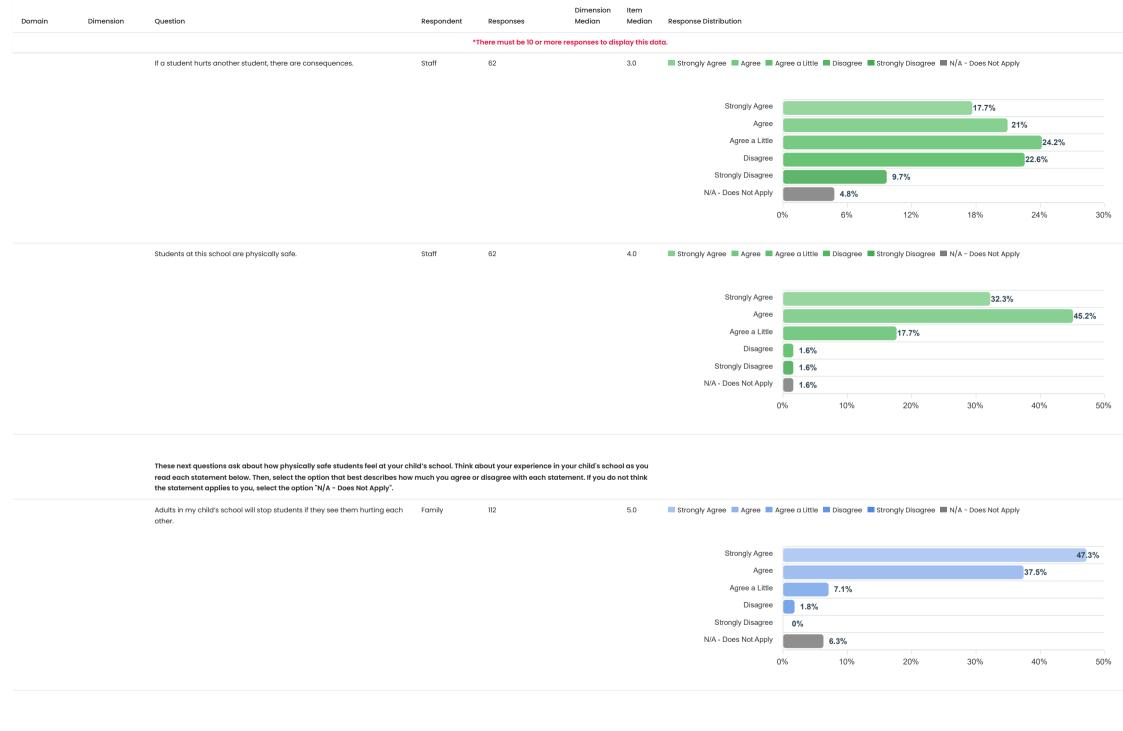


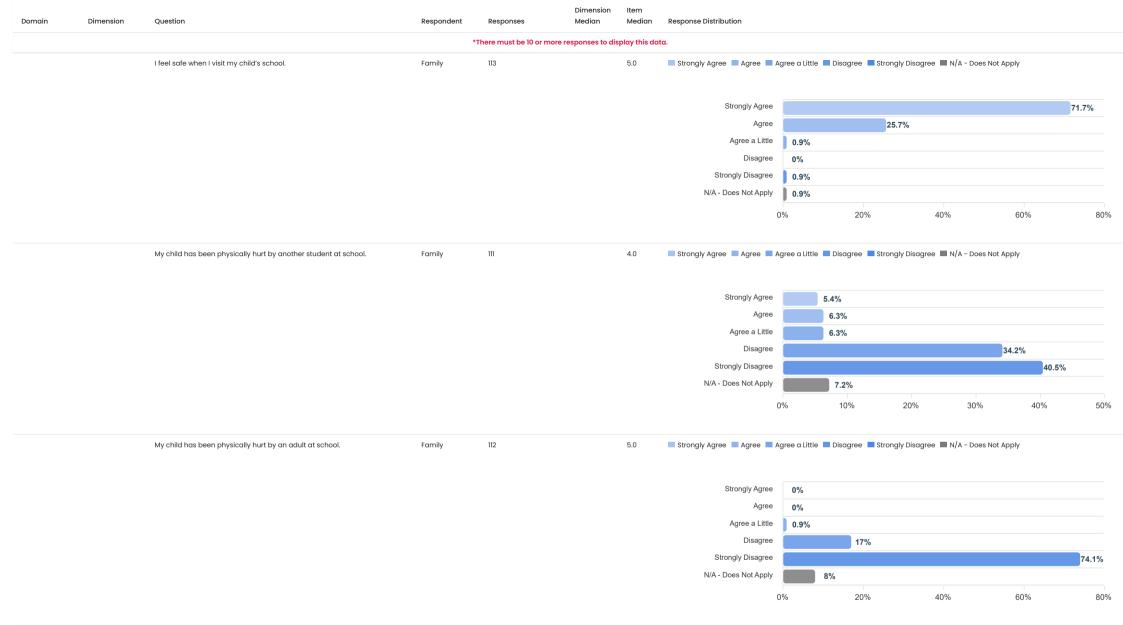
Domain	Dimension	Question	Respondent	Responses		em edian	Response Distribution						
				*There must be 10 or more	e responses to display	this date	a.						
		The rules at this school have been explained clearly.	Staff	62	4.0	0	Strongly Agree Agree Agree	agree a Lit	tle Disagree S	Strongly Disagree	N/A - Does Not	Apply	
							Strongly Agree					30.6%	
							Agree					33.	.9%
							Agree a Little				21%		
							Disagree		1	1.3%			
							Strongly Disagree		3.2%				
							N/A - Does Not Apply	0%					
							0	0%	8%	16%	24%	32%	40%
		Teachers have a say in establishing rules at this school.	Staff	62	4.0	0	■ Strongly Agree ■ Agree ■ A	aroo a Lit	tlo Diaggroo Di	Strongly Diaggroo	I N/A - Doos Not	Apply	
		reachers have a say in establishing raies at this school.	stuli	02	4.0	O	Strongly Agree Agree Agree	igree a Lit	tie bisagree s	strongly bisagree	III N/A - Does Not	Арріу	
							Strongly Agree						29%
							Agree Agree a Little					25.8%	30.6%
							Disagree		4.8%			25.6%	
							Strongly Disagree	1	.6%				
							N/A - Does Not Apply			1%			
							0	0%	8%	16	%	24%	32%
		The rules at this school are not enforced fairly.	Staff	62	3.5	5	Strongly Agree Agree Agree	gree a Lit	tle Disagree S	Strongly Disagree	N/A - Does Not	Apply	
							Strongly Agree			9.7%			
							Agree					25.8%	
							Agree a Little			11.3%			
							Disagree						30.6%
							Strongly Disagree				16.1%		
							N/A - Does Not Apply		6.5%				
							0	0%	8%	16	%	24%	32%

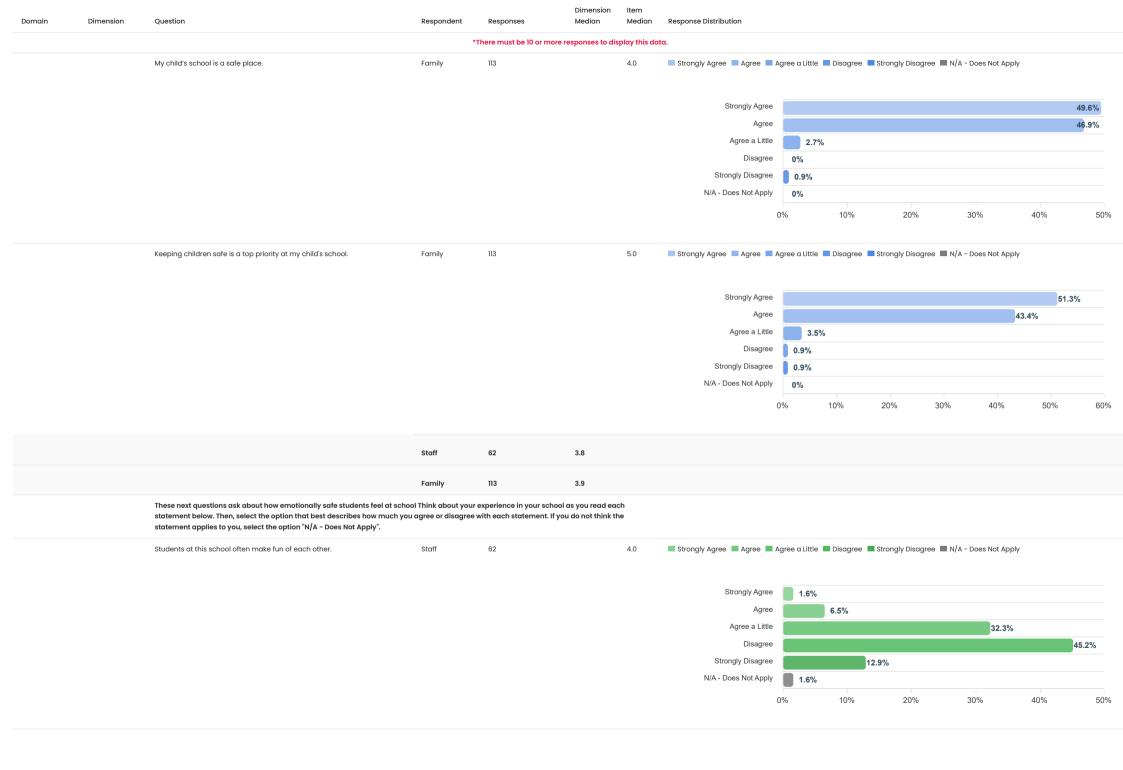
Domain	Dimension	Question	Respondent	Responses		tem Median	Response Distribution						
				*There must be 10 or more	e responses to displa	y this da	ta.						
		At this school, the rules apply equally to all students regardless of who they are.	Staff	62	3	3.0	Strongly Agree Agree A	Agree a Little	e ■ Disagree ■ Str	rongly Disagree	■ N/A - Does No	ot Apply	
							Strongly Agree					21%	
							Agree					2170	27.4%
							Agree a Little				16.1%		
							Disagree						27.4%
							Strongly Disagree		8	3.1%			
							N/A - Does Not Apply	0%					
							C	0%	7%	1	4%	21%	28%
		In this school, there are clear rules against hurting other people.	Staff	62	4	1.0	Strongly Agree Agree A	Agree a Little	e Disagree Str	rongly Disagree	N/A - Does No	ot Apply	
							Strongly Agree					40.30	<b>%</b>
							Agree				29%		
							Agree a Little		9.7%				
							Disagree		14	1.5%			
							Strongly Disagree	3.	2%				
							N/A - Does Not Apply	3.	2%				
							C	0%	10%	20%	30%	40%	50%
		In this school, there are clear rules against making fun of others.	Staff	62	4	1.0	Strongly Agree Agree A	Agree a Little	e Disagree Str	rongly Disagree	■ N/A - Does No	ot Apply	
							Strongly Agree					30.6%	
							Agree					30.6%	D/
							Agree a Little			16.1%		32.3	76
							Disagree		9.7%				
							Strongly Disagree		6.5%	•			
							N/A - Does Not Apply		4.8%				
							C	0%	8%	16%	24%	32%	40%
							C	0%	8%	16%	24%	32%	40%



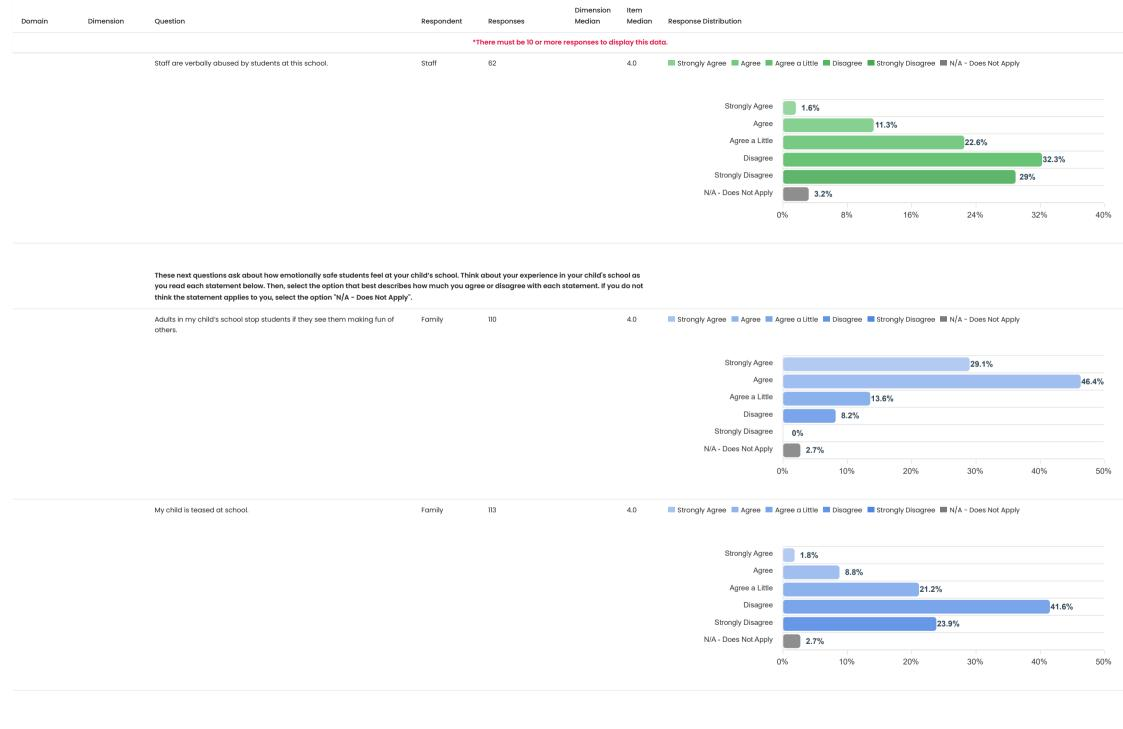
Domain	Dimension	Question	Respondent	Responses		Item Median	Response Distribution							
				*There must be 10 or more	e responses to displ	ay this da	ita.							
		The common areas in this school are safe places.	Staff	62		5.0	Strongly Agree Agree A	agree a Little	■ Disagree	Strongly Disc	agree 🔳 N/A - [	Does Not Apply		
							Strongly Agree							59.7%
							Agree				30.6%			
							Agree a Little		6.5%					
							Disagree	0%						
							Strongly Disagree	1.6%						
							N/A - Does Not Apply	1.6%						
							C	0%	10%	20%	30%	40%	50%	60%
		This school is a safe place to learn.	Staff	61		5.0	Strongly Agree Agree A	agree a Little	■ Disagree ■	Strongly Disc	agree N/A - [	Does Not Apply		
							Strongly Agree						60.7%	
							Agree			26.2%				
							Agree a Little		11.5%					
							Disagree	0%						
							Strongly Disagree	1.6%						
							N/A - Does Not Apply	0%						
							C	0%	20%	Ó	40%	60	0%	80%
		Keeping everyone safe is a top priority at this school.	Staff	62		4.0	Strongly Agree Agree A	agree a Little	■ Disagree	Strongly Disc	agree N/A - [	Does Not Apply		
							Strongly Agree							46.8%
							Agree					32.3%		101070
							Agree a Little		1	12.9%		J2.070		
							Disagree	4	1.8%					
							Strongly Disagree	1.6%						
							N/A - Does Not Apply	1.6%						
							C	0%	10%	20%	5 3	30%	40%	50%

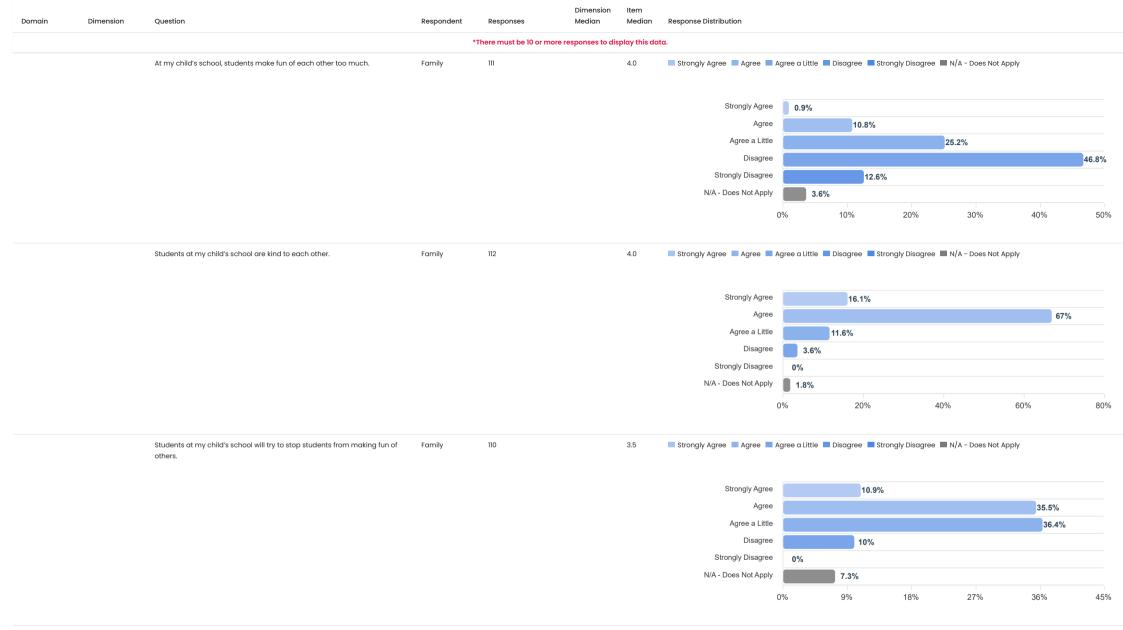


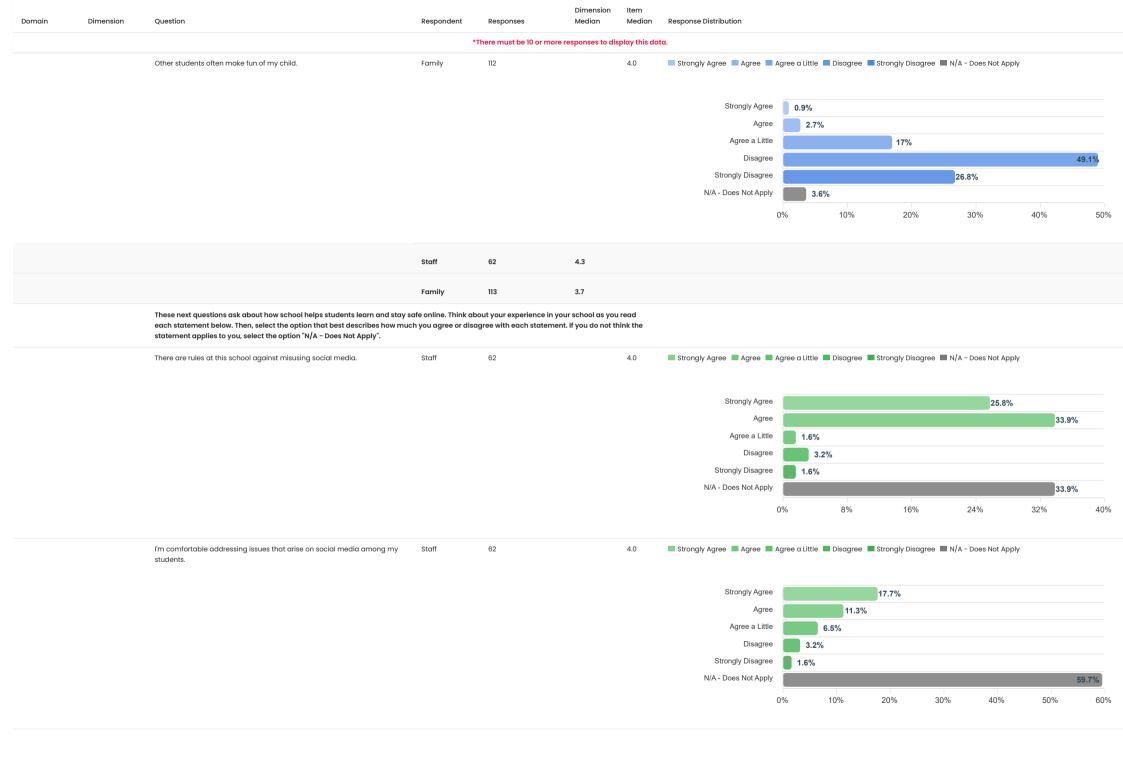


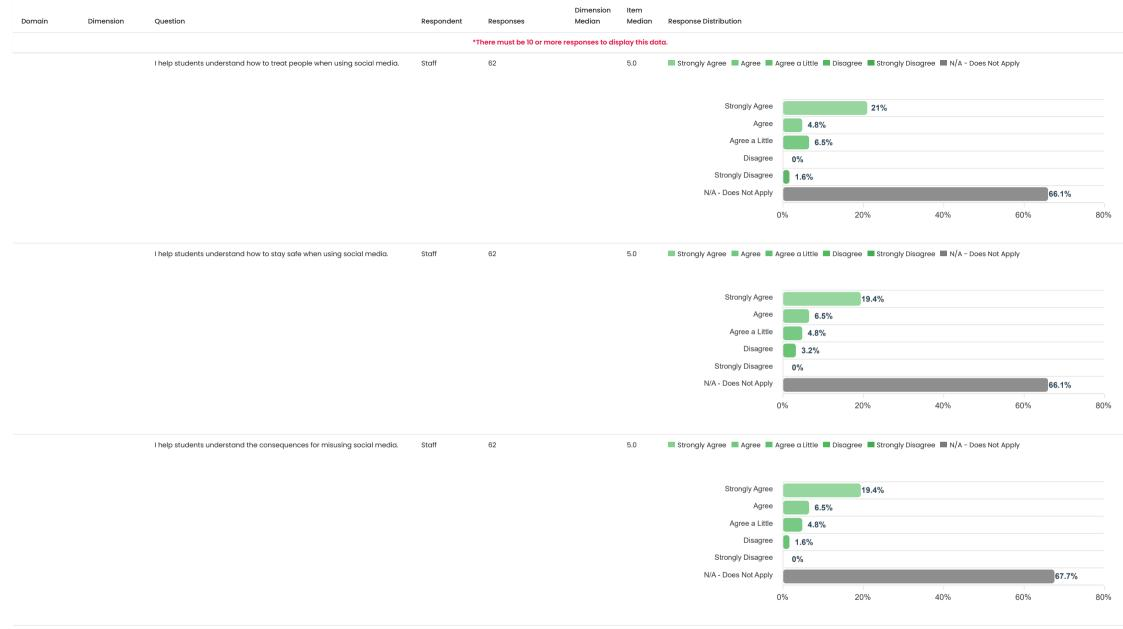


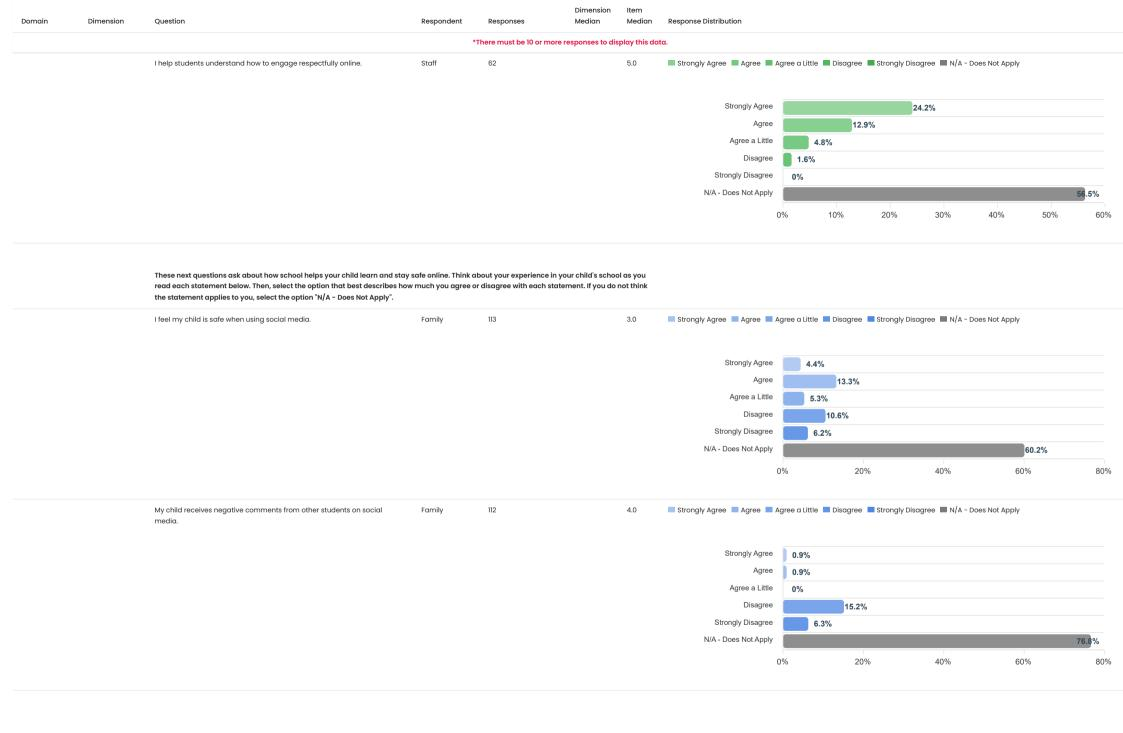
Domain	Dimension	Question	Respondent	Responses		Item Median	Response Distribution							
				*There must be 10 or more	responses to disp	ay this da	ta.							
		Students at this school are kind to each other.	Staff	62		4.0	Strongly Agree Agree A	agree a Little	■ Disagree ■	Strongly Disag	gree III N/A - D	oes Not Apply		
							Strongly Agree			24.	.2%			
							Agree							58.1%
							Agree a Little		·	16.1%				
							Disagree	0%						
							Strongly Disagree	0%						
							N/A - Does Not Apply	1.6%						
							C	0%	10%	20%	30%	40%	50%	60%
		Students at this school will stop students from making fun of others.	Staff	62		3.0	Strongly Agree Agree A	agree a Little	■ Disagree ■	Strongly Disag	gree N/A - D	oes Not Apply		
							Strongly Agree		8.1%					
							Agree		3.170			35.	.5%	
							Agree a Little						41.9%	
							Disagree		9.7%					
							Strongly Disagree	0%						
							N/A - Does Not Apply	4.	.8%					
							C	0%	10%	20%	30	0%	40%	50%
		Students at this school are verbally abusive to one another.	Staff	62		4.0	Strongly Agree Agree A	agree a Little	■ Disagree ■	Strongly Disag	gree N/A - D	oes Not Apply		
							Strongly Agree	0%						
							Agree	1.6%						
							Agree a Little				22.6%			
							Disagree						40.3%	
							Strongly Disagree					30.6%		
							N/A - Does Not Apply	4.	.8%			_		
							C	0%	10%	20%	30	0%	40%	50%



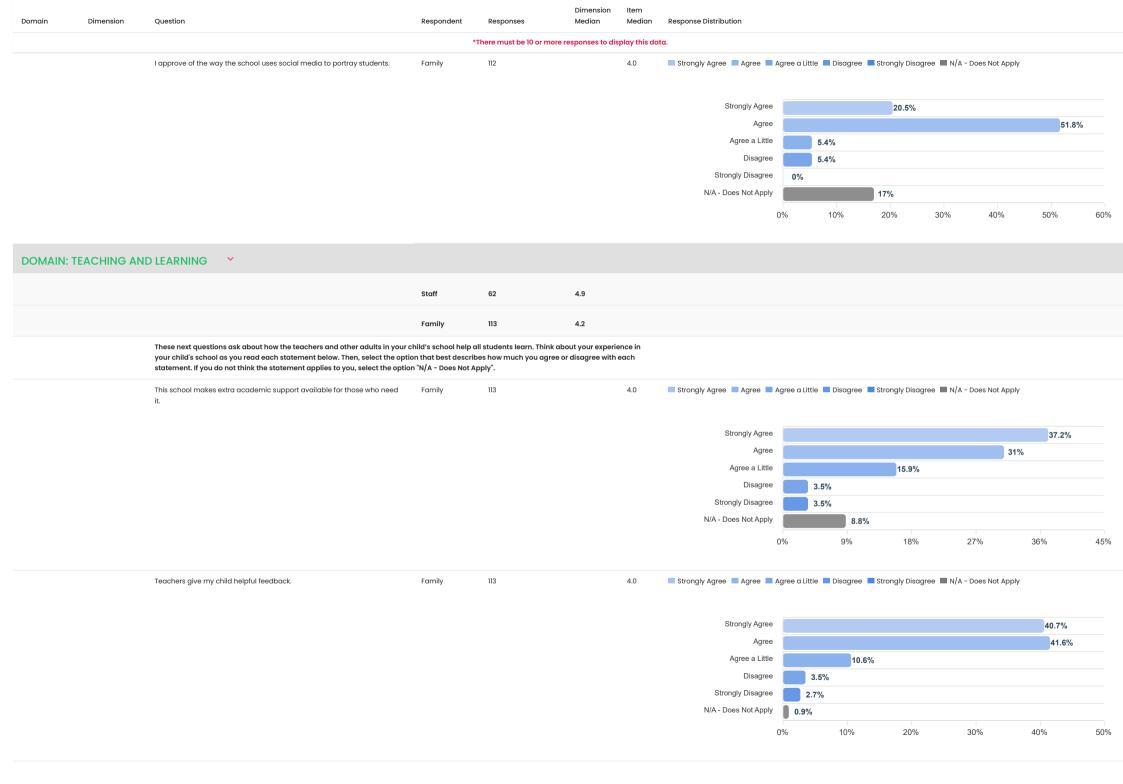


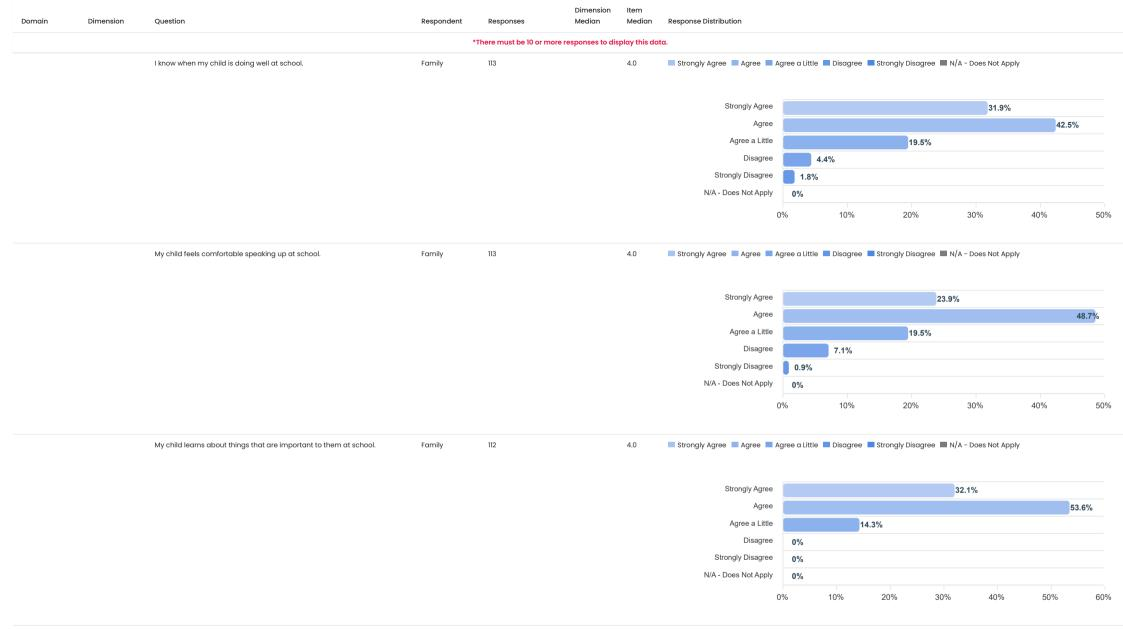


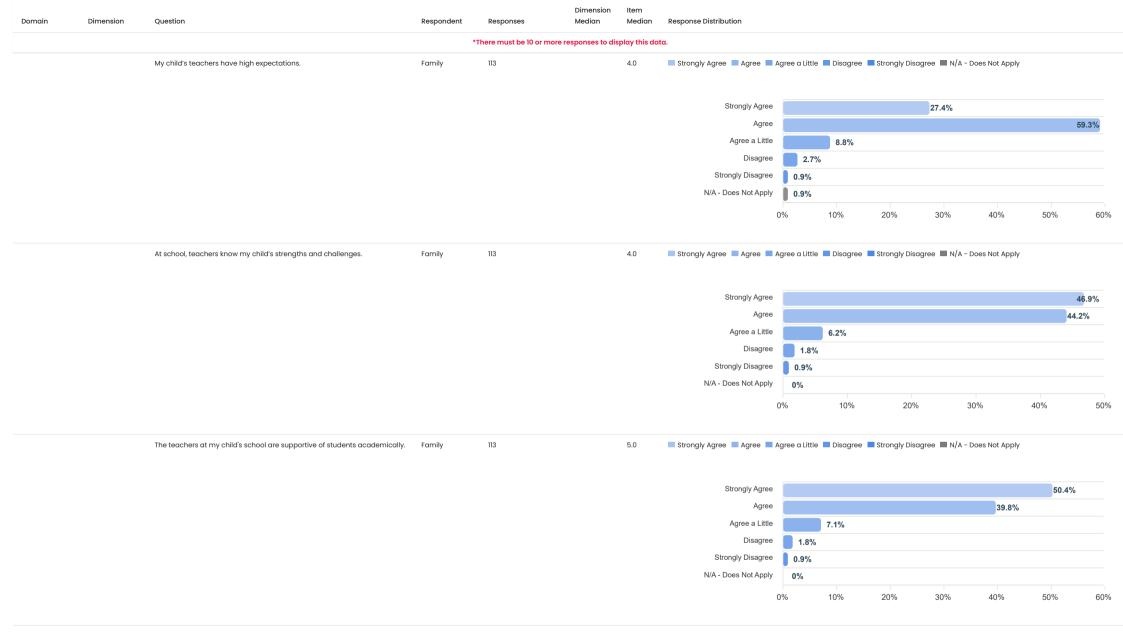












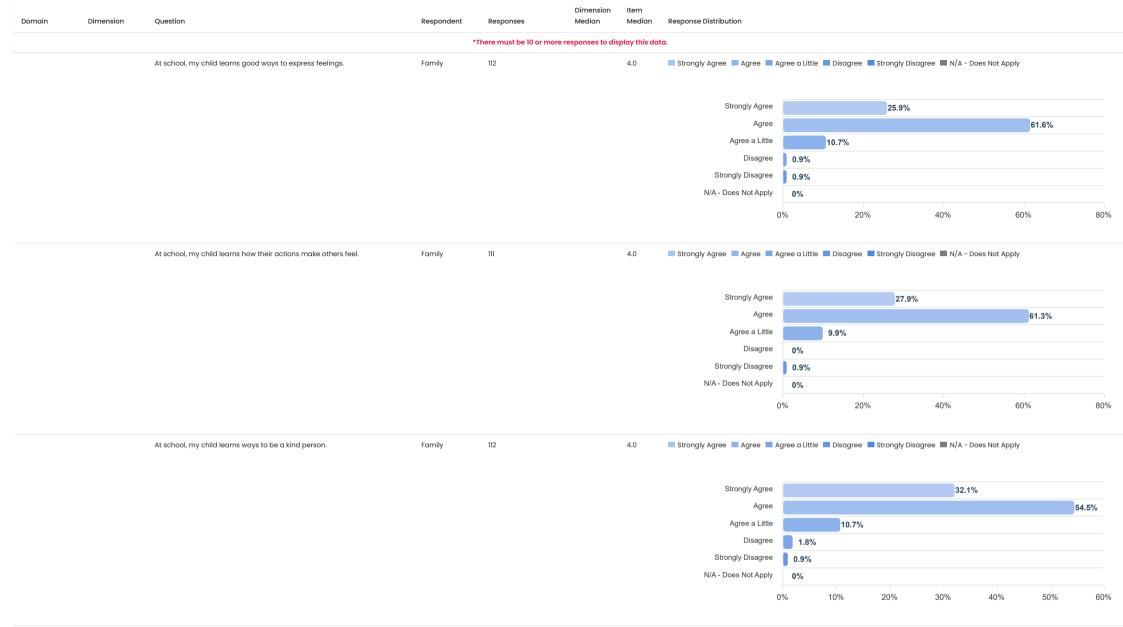
These next questions ask about how the teachers and other adults in your school help all students learn. Think about your experience in your school as you read each statement below. Then, select the option that best describes how much you agree or disagree with each statement. If you do not think the statement applies to you, select the option "N/A - Does Not Apply".

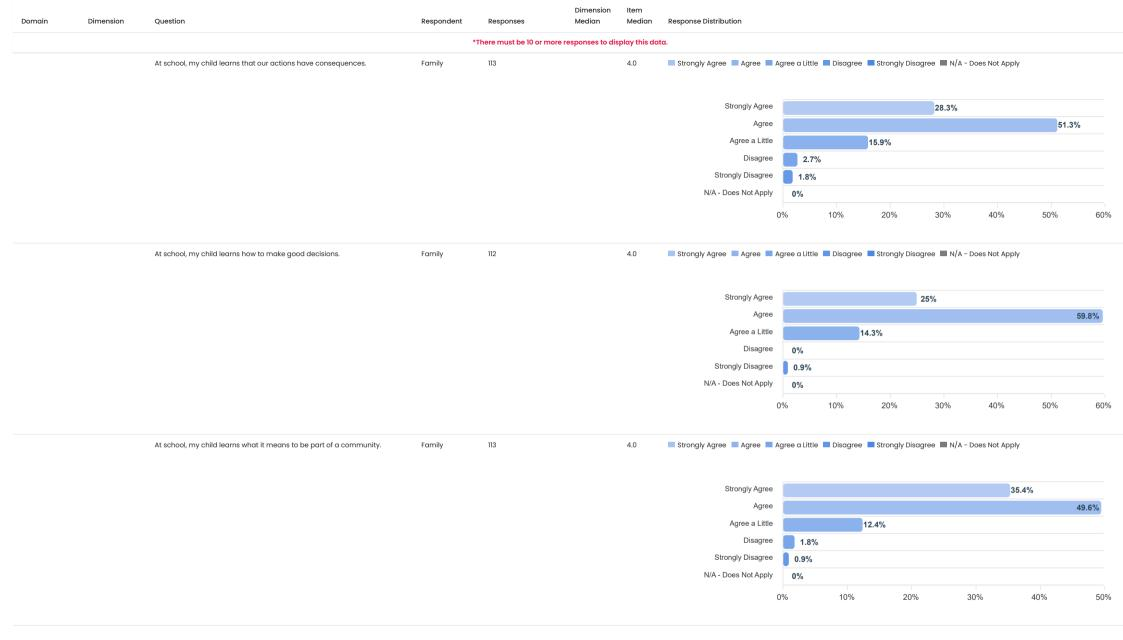




Domain	Dimension	Question	Respondent	Responses	Dimension Median	Item Median	Response Distribution							
				*There must be 10 or more	responses to disp	olay this dat	ta.							
		I try to teach about topics that interest students.	Staff	62		5.0	Strongly Agree Agree Agree	gree a Little	e Disagree	Strongly Disc	gree N/A-	Does Not Apply		
														ļ
							Strongly Agree							59.7%
							Agree			17.7%				
							Agree a Little	0%						
							Disagree	0%						
							Strongly Disagree	0%						
							N/A - Does Not Apply			22.6	%			
							0	1%	10%	20%	30%	40%	50%	60%
		I give students multiple opportunities to demonstrate learning.	Staff	62		5.0	Strongly Agree Agree Agree	gree a Little	e Disagree	Strongly Disc	gree 🔳 N/A -	Does Not Apply		
							Strongly Agree							72.6%
							Agree		9.7%					
							Agree a Little	0%						
							Disagree	0%						
							Strongly Disagree	0%						
							N/A - Does Not Apply		17	7.7%				
							0	1%	20	0%	40%	609	%	80%
														ļ
		A student's academic success is as much my responsibility as theirs.	Staff	62		5.0	Strongly Agree Agree Ag	gree a Little	e Disagree	e Strongly Disc	gree N/A -	Does Not Apply		
							Strongly Agree						00.49	
							Agree		12.9%				66.1%	0
							Agree a Little		6.5%					
							Disagree	0%	0.5 /6					
							Strongly Disagree	0%						
							N/A - Does Not Apply		14.5%	<b>%</b>				
							0	1%	20	0%	40%	609	%	80%

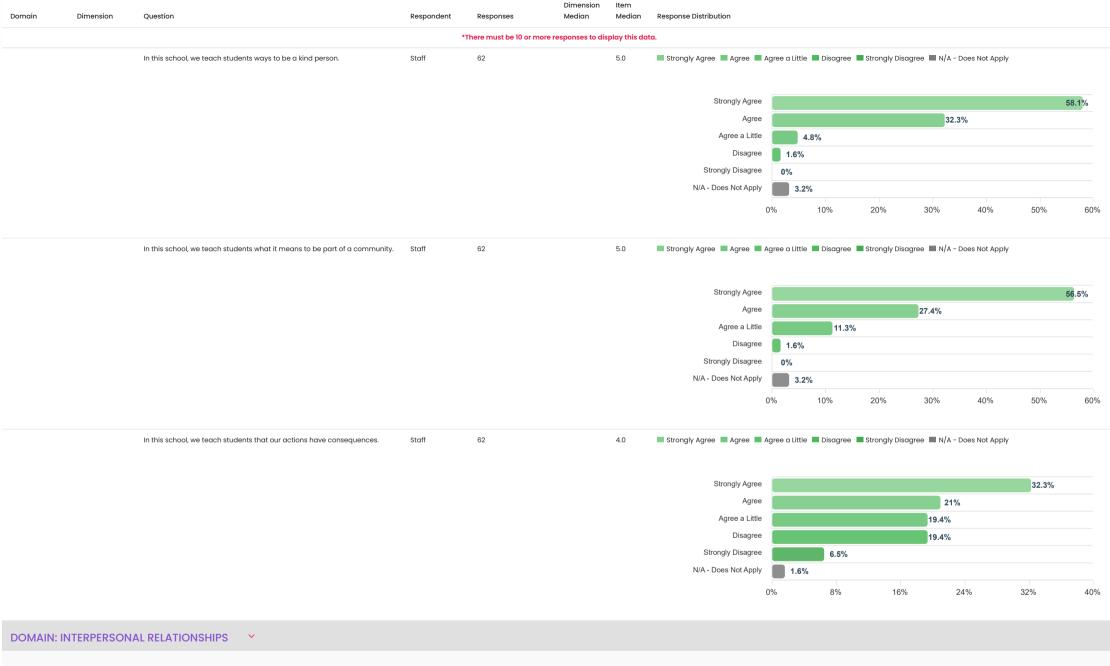






These next questions ask about how what you teach students in school helps them grow as people and as citizens. Think about your experience in your school as you read each statement below. Then, select the option that best describes how much you agree or disagree with each statement. If you do not think the statement applies to you, select the option "N/A - Does Not Apply".

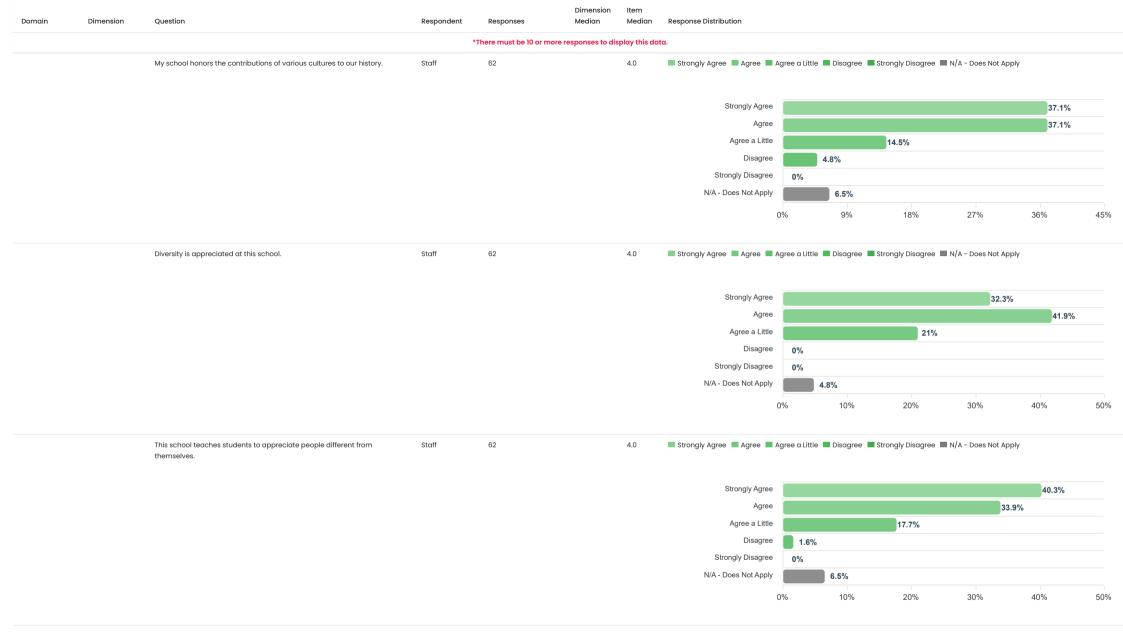
Domain	Dimension	Question	Respondent	Responses		Item Median	Response Distribution							
				*There must be 10 or more	responses to displ	ay this da	ta.							
		In this school, we teach students positive ways to express feelings.	Staff	62		5.0	Strongly Agree Agree A	gree a Little	Disagree	Strongly Dis	sagree 🔳 N/A -	Does Not Apply		
							Strongly Agree							54.8%
							Agree					38.7%		
							Agree a Little	3.2%	, D					
							Disagree	1.6%						
							Strongly Disagree	0%						
							N/A - Does Not Apply	1.6%						
							(	0%	10%	20%	30%	40%	50%	60%
		In this school, we teach students how to work with others to solve disagreements.	Staff	62		5.0	Strongly Agree Agree Agree	agree a Little	■ Disagree	Strongly Dis	sagree N/A -	Does Not Apply		
							Strongly Agree						5	3.2%
							Agree				3	33.9%		
							Agree a Little		8.1%					
							Disagree	1.6%						
							Strongly Disagree	0%						
							N/A - Does Not Apply	3.2%	Ď					
							(	0%	10%	20%	30%	40%	50%	60%
		In this school, we teach students how our actions make others feel.	Staff	62		5.0	Strongly Agree Agree A	agree a Little	■ Disagree	Strongly Dis	sagree <b>II</b> N/A -	Does Not Apply		
							Strongly Agree							56.5%
							Agree				32.	3%		
							Agree a Little	4.8	8%					
							Disagree	3.2%	0					
							Strongly Disagree	0%						
							N/A - Does Not Apply	3.2%	0					
							(	0%	10%	20%	30%	40%	50%	60%



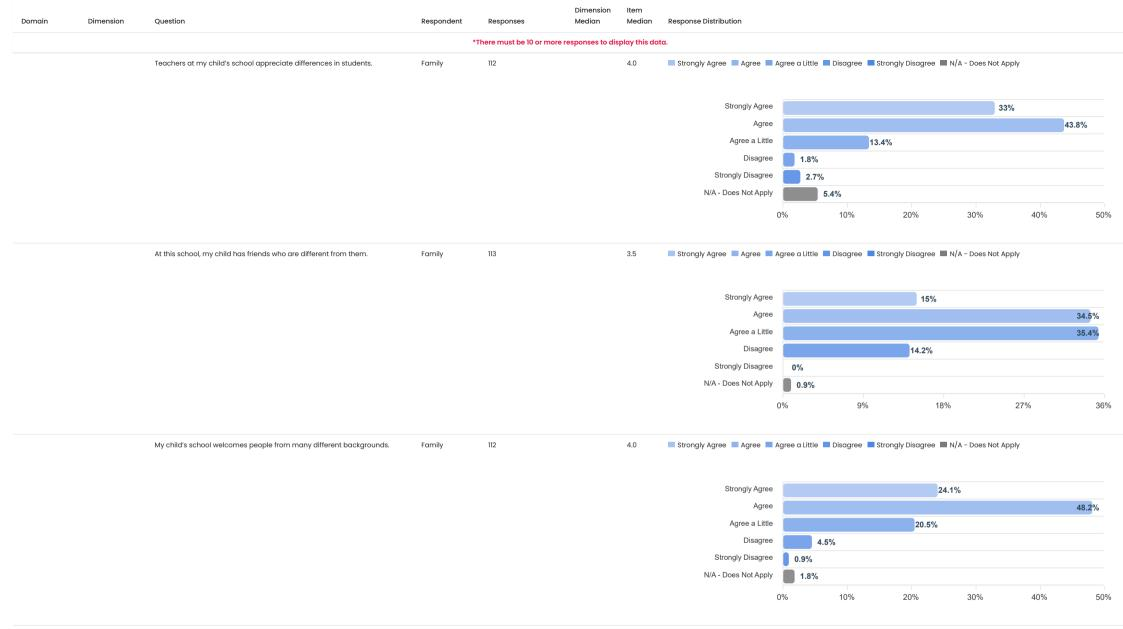


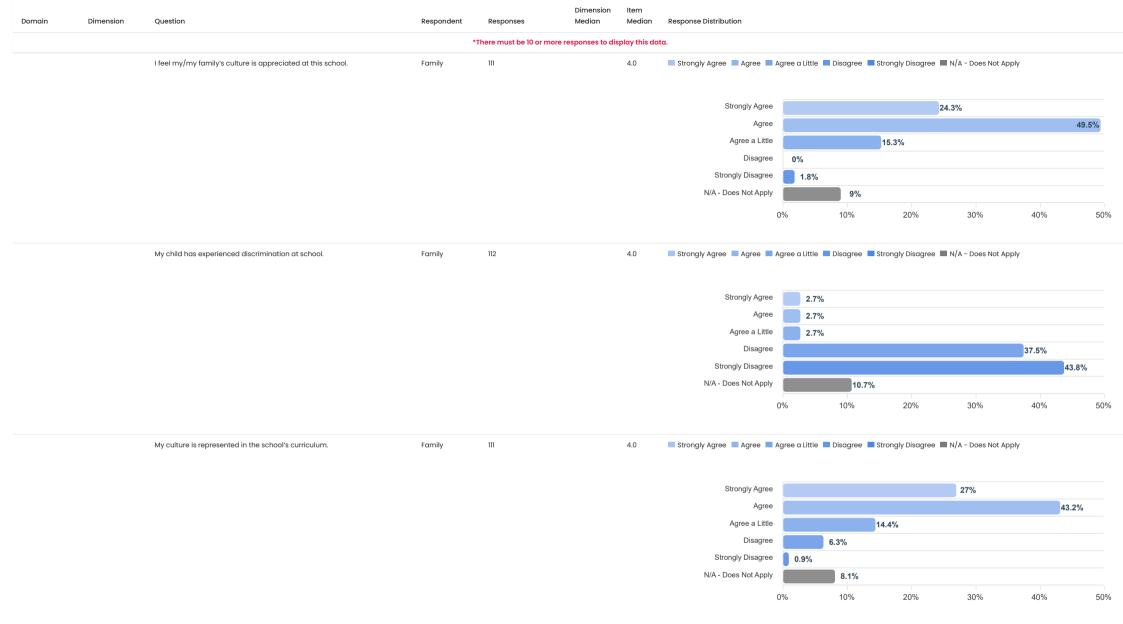
Domain	Dimension	Question	Respondent	Responses		Item Median	Response Distribution					
				*There must be 10 or more	e responses to displ	ay this da	ta.					
		Teachers appreciate differences in students.	Staff	62		5.0	Strongly Agree Agree A	Agree a Little	e Disagree Stra	ngly Disagree 🔳 N/A	- Does Not Apply	
							Strongly Agree				62	.9%
							Agree			29%		
							Agree a Little	3.2%	<b>%</b>			
							Disagree	0%				
							Strongly Disagree	0%				
							N/A - Does Not Apply	4.8	8%			
							(	0%	20%	40%	60%	80%
		Teachers appreciate differences among staff.	Staff	61		4.0	Strongly Agree Agree A	Agree a Little	e Disagree Stro	ngly Disagree 🔳 N/A	- Does Not Apply	
							Strongly Agree					42.6%
							Agree				39	.3%
							Agree a Little		9.8%			
							Disagree		4.9%			
							Strongly Disagree	0%				
							N/A - Does Not Apply	3.	.3%			
							(	0%	10%	20%	30% 40%	50%
		Students appreciate working with students who are different from them.	Staff	62		4.0	Strongly Agree Agree A	Agree a Little	e Disagree Stra	ngly Disagree N/A	- Does Not Apply	
							Strongly Agree					29%
							Agree					35.5%
							Agree a Little			16.1%		33.376
							Disagree		4.8%	10.170		
							Strongly Disagree	0%				
							N/A - Does Not Apply			14.5%		
							(	0%	9%	18%	27%	36%
								J / 0	370	10 /0	21 /0	3070

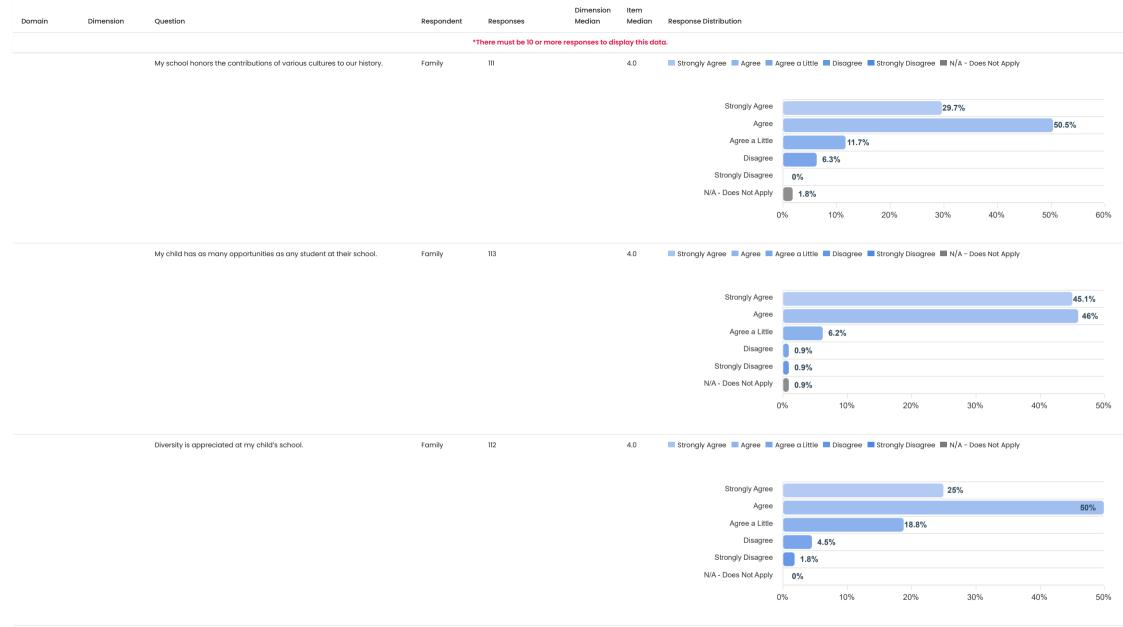
Domain	Dimension	Question	Respondent	Responses		Item Median	Response Distribution						
				*There must be 10 or more	responses to displ	ay this da	ıta.						
		Teachers at this school are welcoming to people from different backgrounds.	Staff	62		4.0	Strongly Agree Agree A	Agree a Little	e Disagree St	trongly Disagree	■ N/A - Does Not	Apply	
							Strongly Agree						47.00/
							Agree					38.7%	45.2%
							Agree a Little		9.7%			30.7 /6	
							Disagree	1.6%					
							Strongly Disagree	0%					
							N/A - Does Not Apply		4.8%				
							(	0%	10%	20%	30%	40%	50%
		I aim for diversity when grouping students.	Staff	61		4.5	Strongly Agree Agree A	Agree a Little	e Disagree St	trongly Disagree	■ N/A - Does Not	Apply	
							Strongly Agree						32.8%
							Agree					24.6%	02.070
							Agree a Little		6.6%				
							Disagree	1.6%	<b>%</b>				
							Strongly Disagree	0%					
							N/A - Does Not Apply						34.4%
							(	0%	9%	1	18%	27%	36%
		My culture is appreciated at this school.	Staff	62		4.0	Strongly Agree Agree A	Agree a Little	e Disagree S	trongly Disagree	N/A - Does Not	Apply	
							Strongly Agree					38.7%	
							Agree					40.3%	6
							Agree a Little		9.7%				
							Disagree	0%	<u> </u>				
							Strongly Disagree	1.6%					
							N/A - Does Not Apply		9.7%				
							(	0%	10%	20%	30%	40%	50%

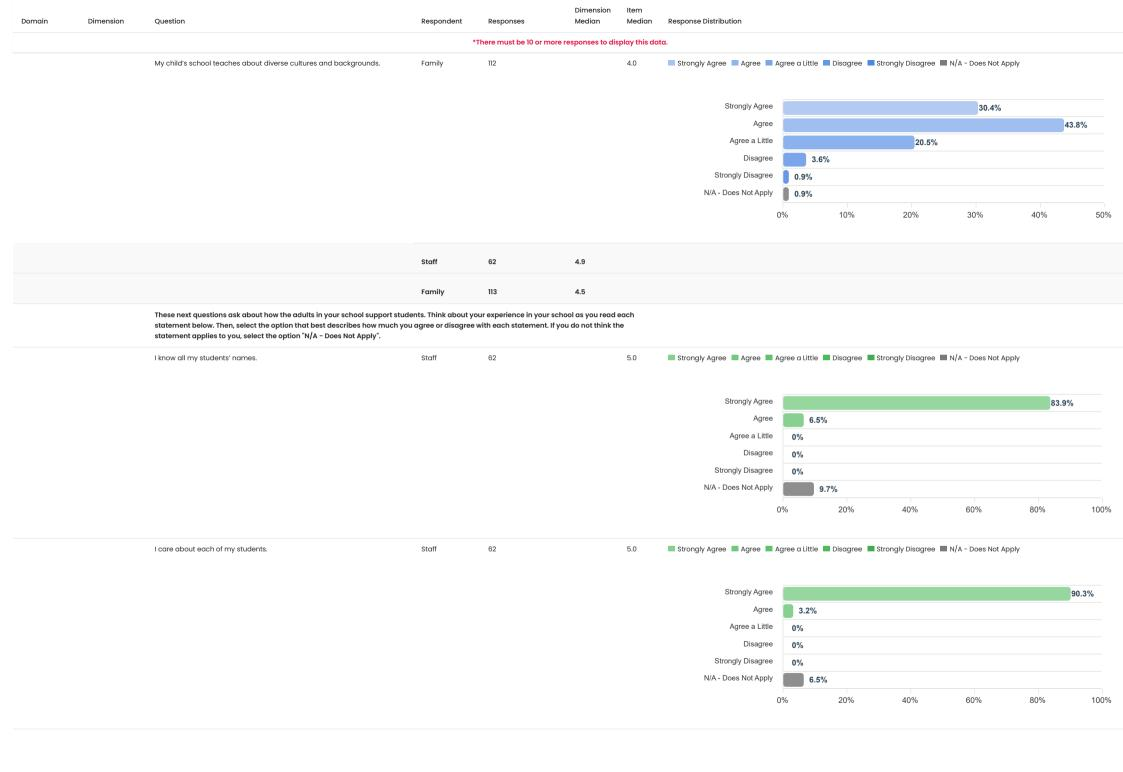


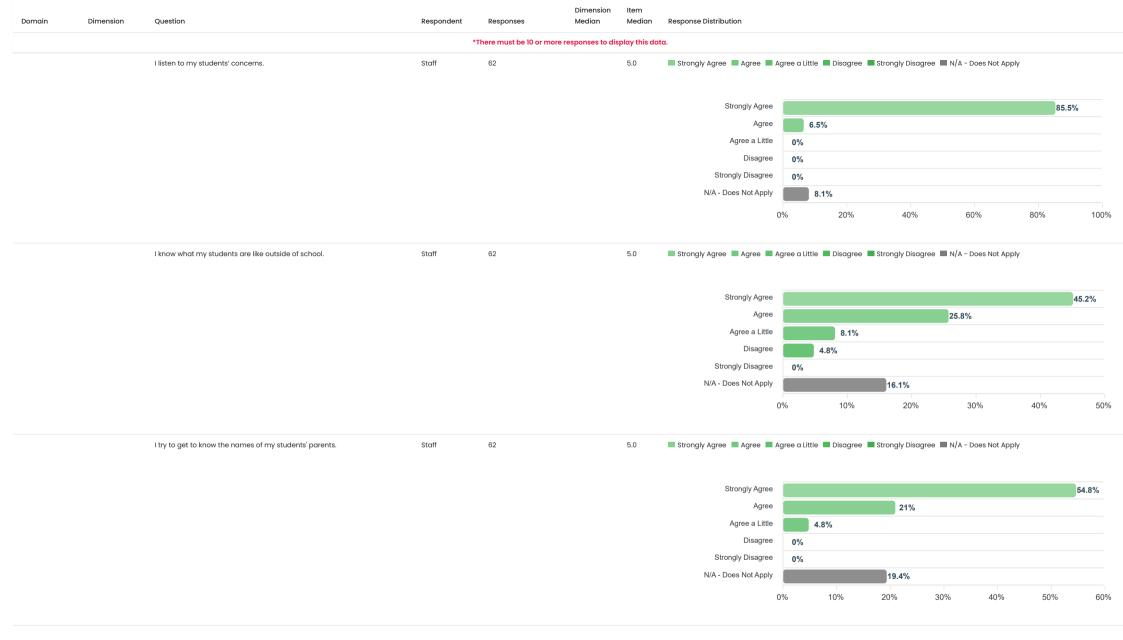
These next questions ask about differences. When answering these questions, think about how people at your child's school may be different from one another. Some examples of how people can be different are their race, their gender identity, their ability, or their religion. Think about your experience in your child's school as you read each statement below. Then, select the option that best describes how much you agree or disagree with each statement. If you do not think the statement applies to you, select the option "N/A - Does Not Apply".



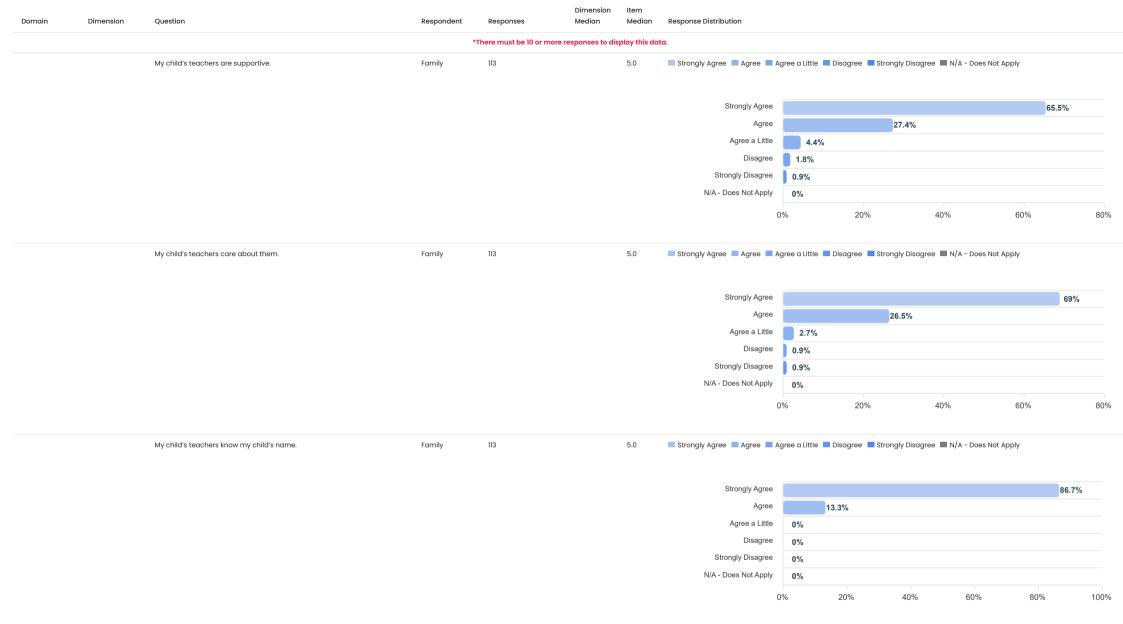


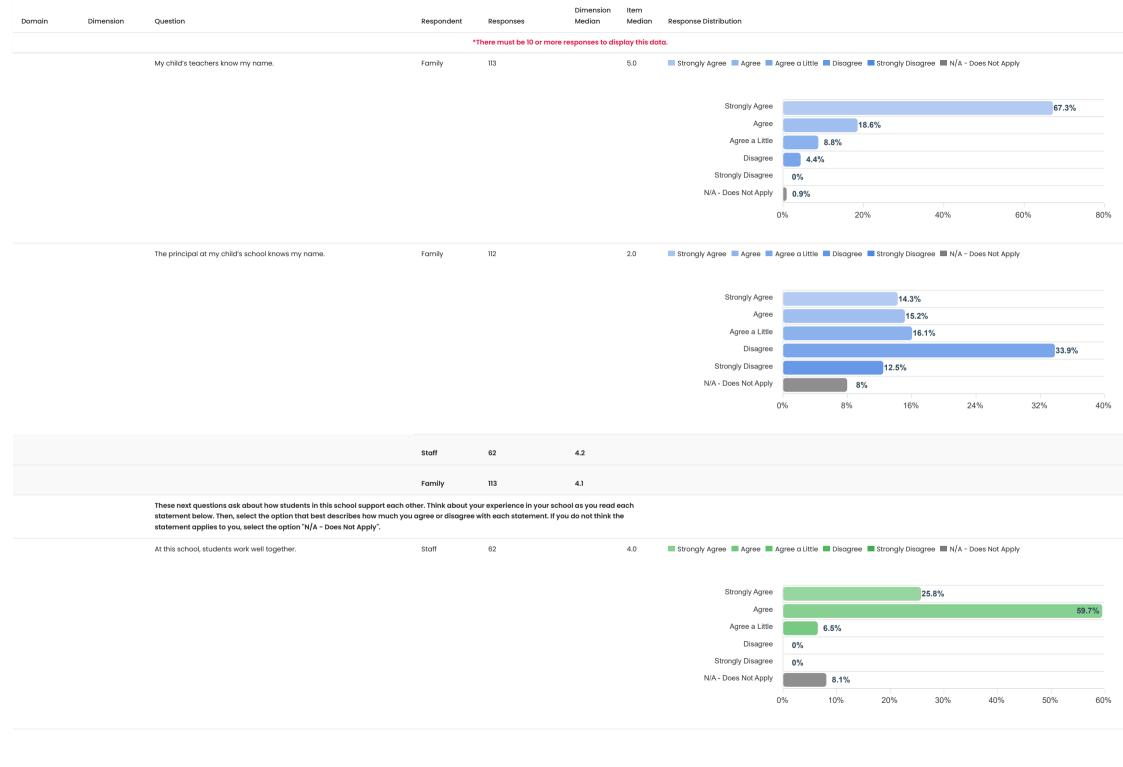






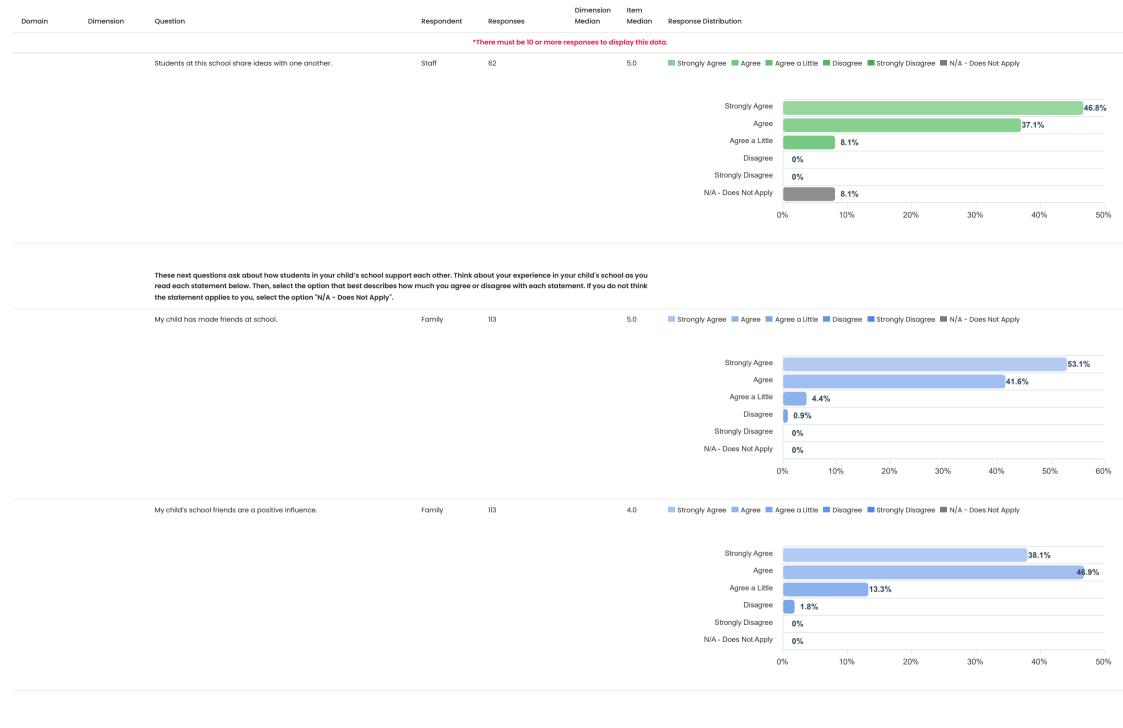
These next questions ask about how the adults in your child's school support students. Think about your experience in your child's school as you read each statement below. Then, select the option that best describes how much you agree or disagree with each statement. If you do not think the statement applies to you, select the option "N/A - Does Not Apply".

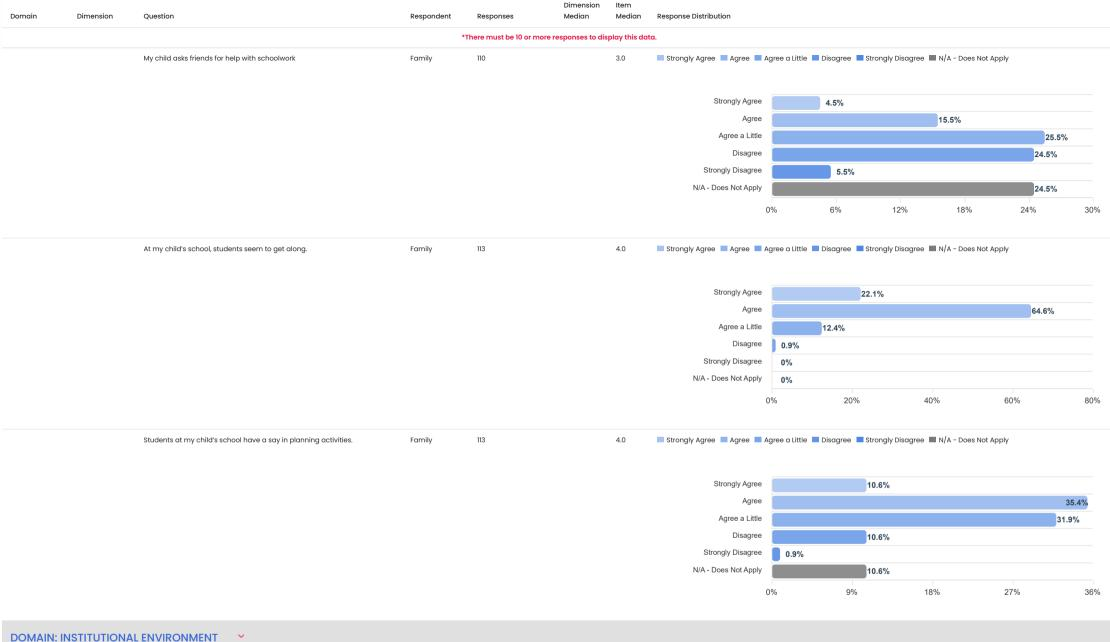




Domain	Dimension	Question	Respondent	Responses		Item Median	Response Distribution						
				*There must be 10 or more	e responses to displo	ay this da	ta.						
		Students ask others for help with schoolwork even if they are not friends.	Staff	62		4.0	Strongly Agree Agree A	Agree a Lit	tle Disagree	Strongly Disagree	N/A - Does Not A	pply	
							Strongly Agree			19.49	%		
							Agree					37.1%	
							Agree a Little			19.49	%		
							Disagree		4.8%				
							Strongly Disagree	0%					
							N/A - Does Not Apply			19.49	%		
							(	0%	9%	18%	27%	36%	45%
		Students at this school support one another.	Staff	62		4.0	Strongly Agree Agree Agree	Agree a Lit	tle Disagree	Strongly Disagree	■ N/A - Does Not A	pply	
							Strongly Agree				32.3	%	
							Agree						46.8%
							Agree a Little		12.	.9%			
							Disagree	0%					
							Strongly Disagree	0%					
							N/A - Does Not Apply		8.1%				
							(	0%	10%	20%	30%	40%	50%
		This school offers students opportunities for peer support.	Staff	62		4.0	Strongly Agree Agree A	Agree a Lit	tle Disagree	Strongly Disagree	■ N/A - Does Not A	pply	
							Strongly Agree				25.8%		
							Agree					37.1%	
							Agree a Little				22.6%		
							Disagree	1.6	%				
							Strongly Disagree	0%					
							N/A - Does Not Apply		·	12.9%			
							(	0%	9%	18%	27%	36%	45%

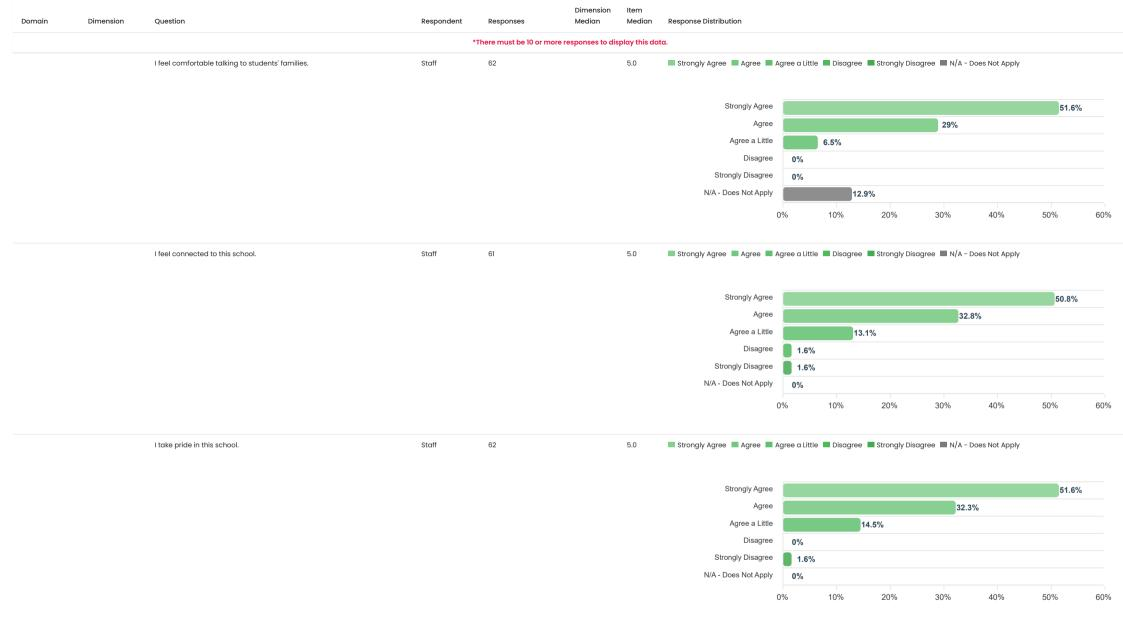
Domain	Dimension	Question	Respondent	Responses		tem Median	Response Distribution						
				*There must be 10 or mor	e responses to displa	y this da	ta.						
		Students at this school develop meaningful friendships.	Staff	62	2	1.0	Strongly Agree Agree A	Agree a Litt	le Disagree Str	rongly Disagree	l N/A - Does Not A	pply	
							Strongly Agree						45.2%
							Agree						45.2%
							Agree a Little	3	.2%				
							Disagree	0%					
							Strongly Disagree	0%					
							N/A - Does Not Apply		6.5%				
							(	0%	10%	20%	30%	40%	50%
		Students at this school feel a sense of belonging.	Staff	62	4	1.0	Strongly Agree Agree A	Agree a Litt	le Disagree Str	rongly Disagree	l N/A - Does Not A	pply	
							Strongly Agree					40.3%	
							Agree					41.9	2/9
							Agree a Little		6.5%				
							Disagree	0%					
							Strongly Disagree	0%					
							N/A - Does Not Apply		11.3%				
							(	0%	10%	20%	30%	40%	50%
		Students at this school have a say in planning activities.	Staff	62		1.0	Strongly Agree Agree A	Agree a Litt	le Disagree Str	rongly Disagree	l N/A - Does Not A	pply	
							Character A annua						
							Strongly Agree					27.4%	20.70/
							Agree a Little			17.7%	,		38.7%
							Disagree		4.8%	17.7%	0		
							Strongly Disagree	0%	4.0 %				
							N/A - Does Not Apply	0 /0	11	.3%			
								00/			w	200/	4007
							(	0%	10%	209	<b>7</b> 0	30%	40%



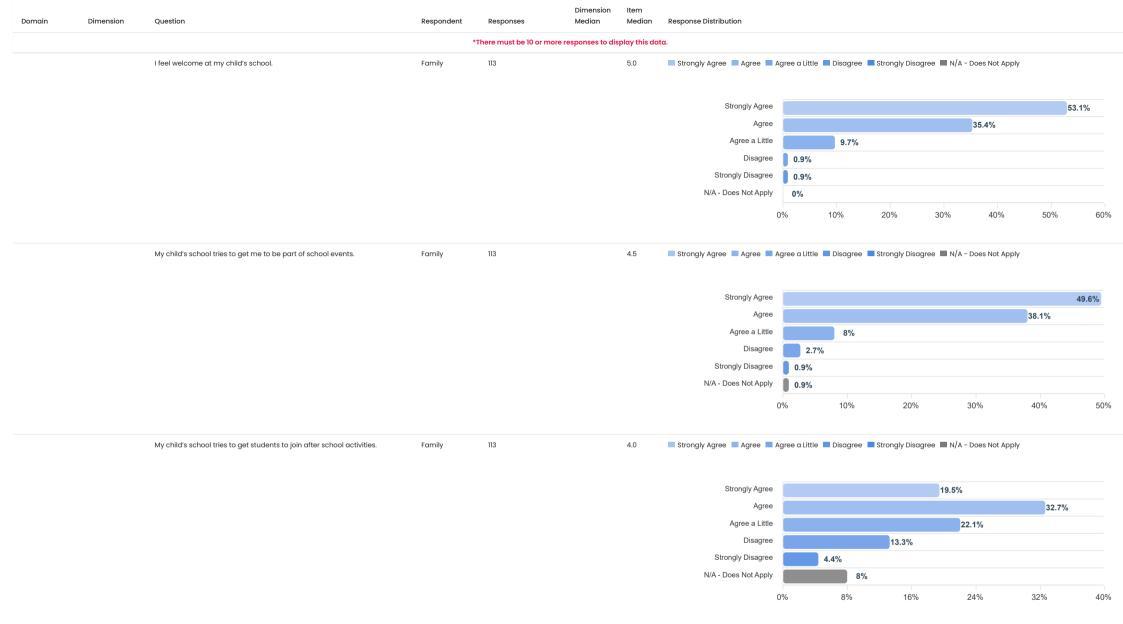


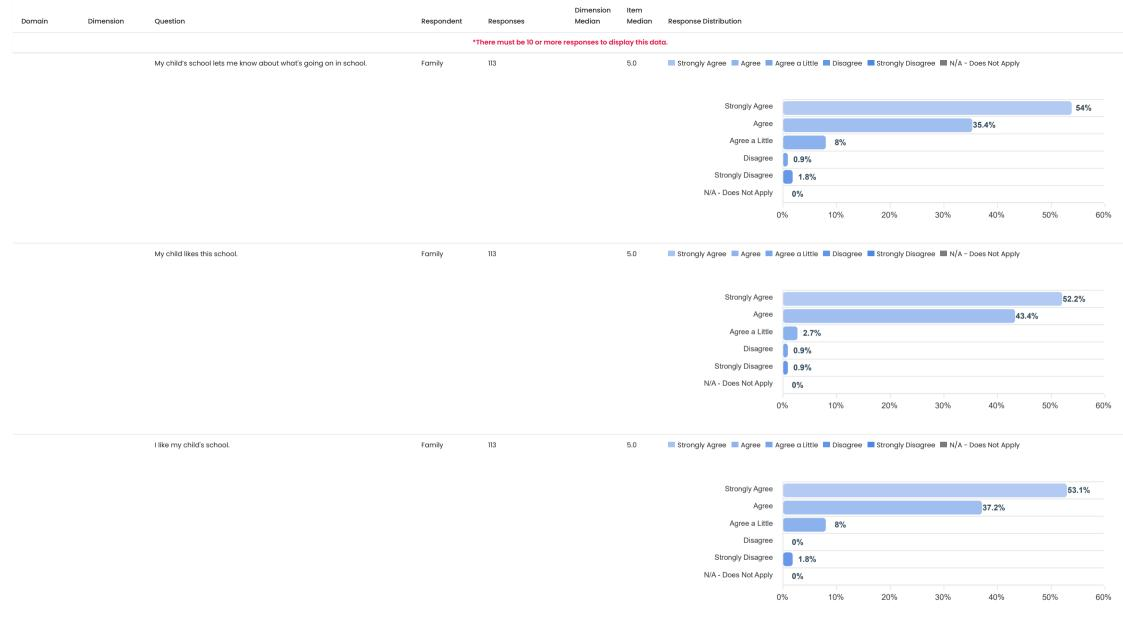


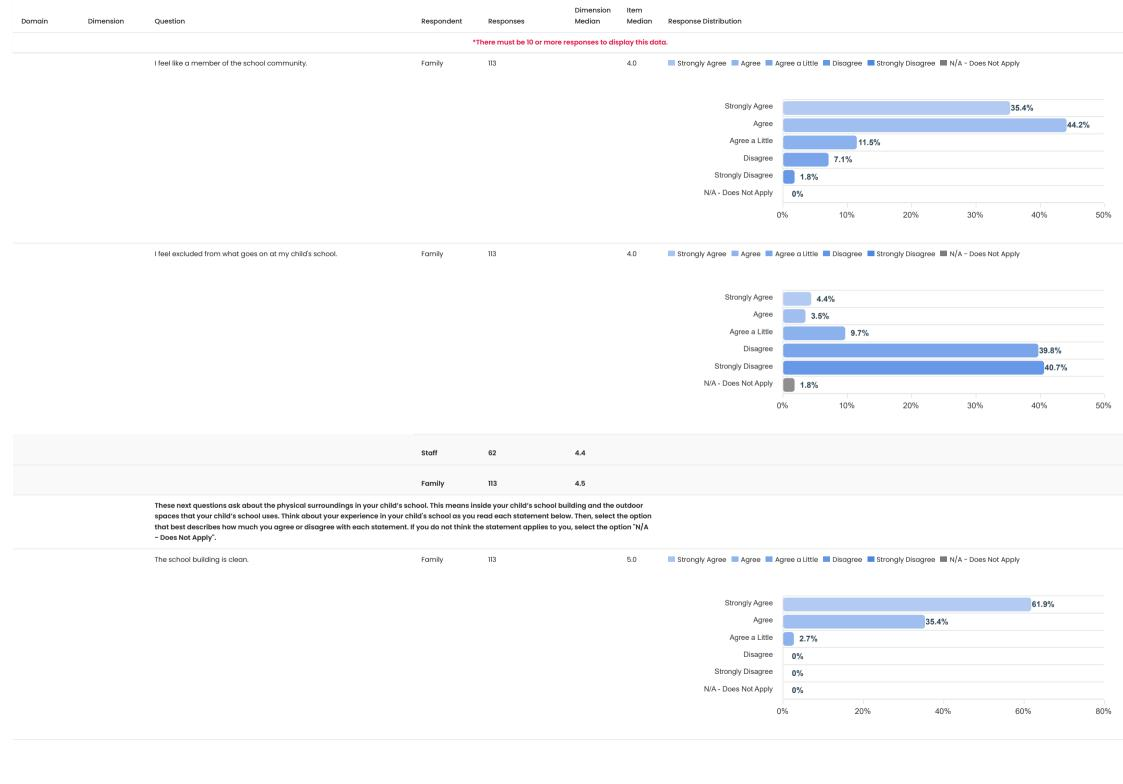
These next questions ask about how engaged students are with their school activities and school community. Think about your experience in your school as you read each statement below. Then, select the option that best describes how much you agree or disagree with each statement. If you do not think the statement applies to you, select the option "N/A - Does Not Apply".

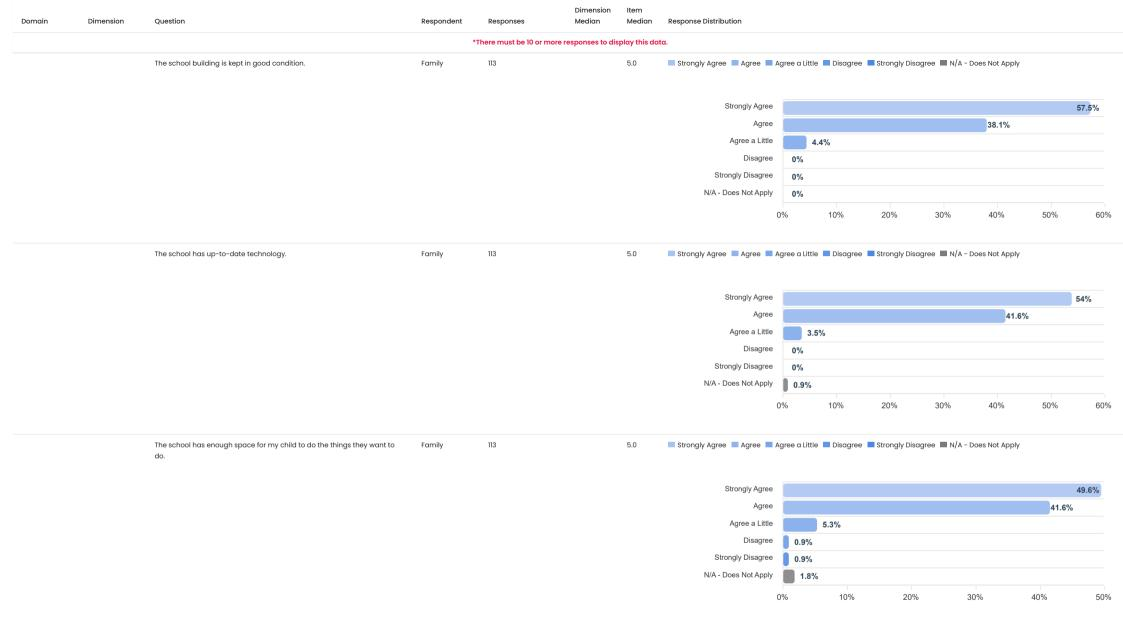


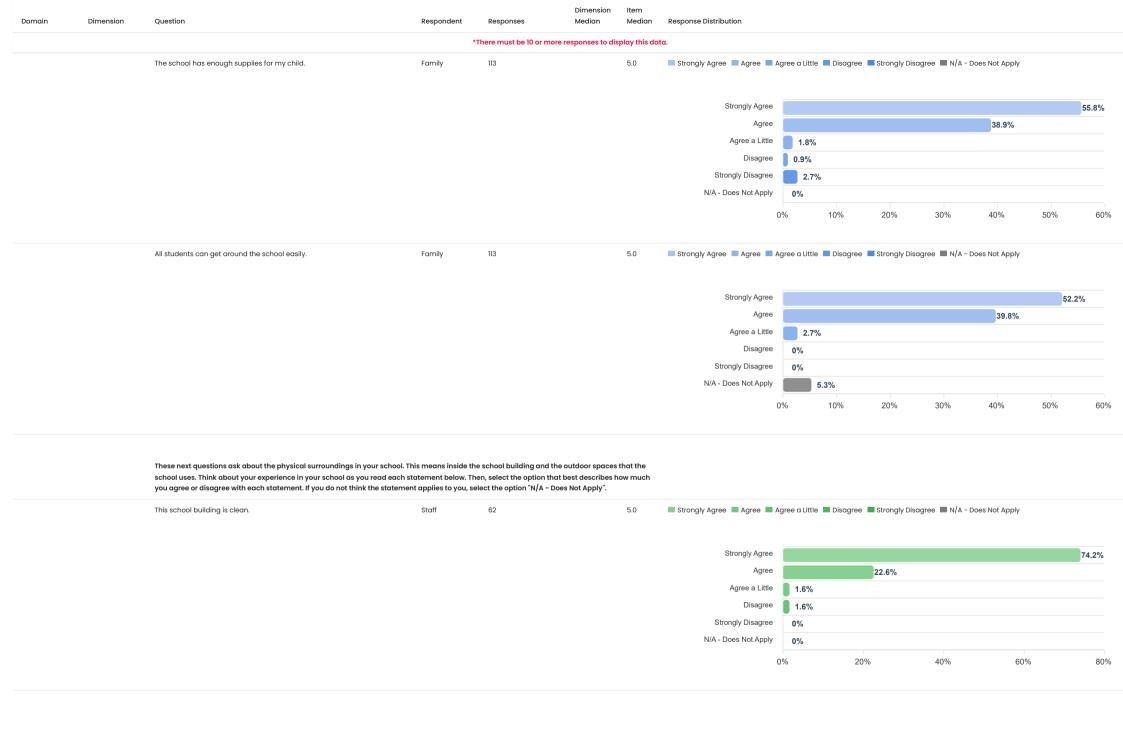






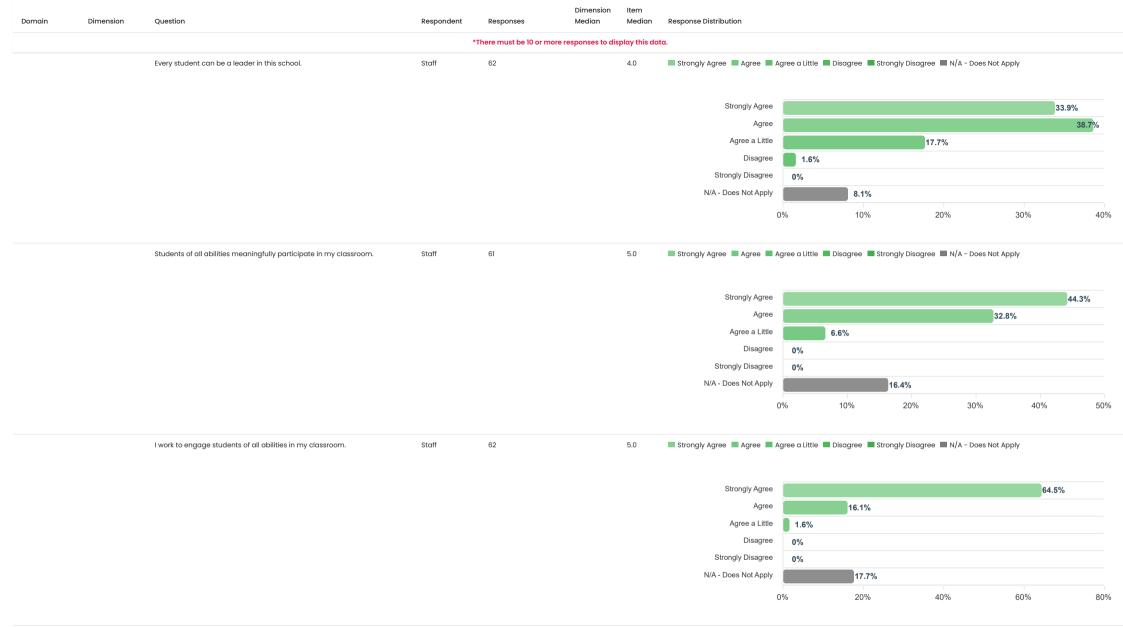






Domain	Dimension	Question	Respondent	Responses	Dimension Median	Item Median	Response Distribution							
				*There must be 10 or more	e responses to disp	lay this da	ıta.							
		This school building is kept in good condition.	Staff	62		5.0	Strongly Agree Agree A	agree a Little	■ Disagree	e Strongly Dis	agree N/A -	Does Not Apply		
							Strongly Agree							58.1%
							Agree				30.6%	,		
							Agree a Little		6.5%					
							Disagree	3.2%	%					
							Strongly Disagree	1.6%						
							N/A - Does Not Apply	0%						
							C	0%	10%	20%	30%	40%	50%	60%
		This school has up-to-date technology.	Staff	62		5.0	Strongly Agree Agree A	agree a Little	Disagree	e Strongly Dis	agree N/A-	Does Not Apply		
							Strongly Agree							74.2%
							Agree			21%				
							Agree a Little	3.2%	,					
							Disagree	0%						
							Strongly Disagree	0%						
							N/A - Does Not Apply	1.6%						
							C	0%	2	0%	40%	60	)%	80%
		This school has enough space for all student activities.	Staff	62		5.0	Strongly Agree Agree A	agree a Little	■ Disagree	e Strongly Dis	agree N/A-	Does Not Apply		
							Strongly Agree						51.	6%
							Agree			22.	.6%			
							Agree a Little			17.7%				
							Disagree		6.5%					
							Strongly Disagree	0%						
							N/A - Does Not Apply	1.6%						
							C	0%	10%	20%	30%	40%	50%	60%

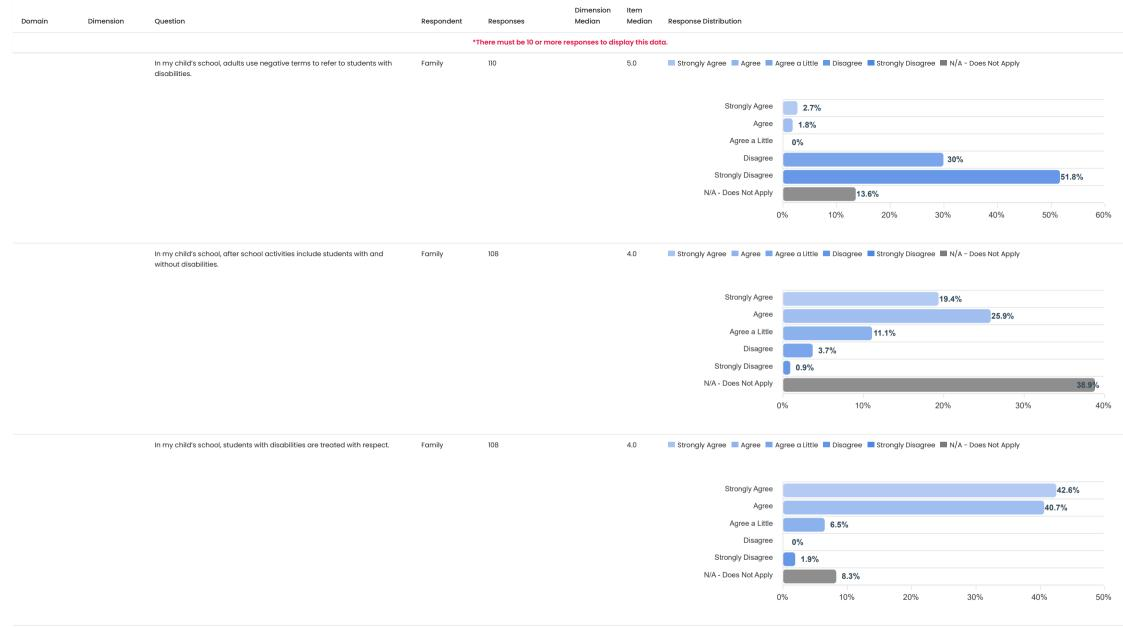


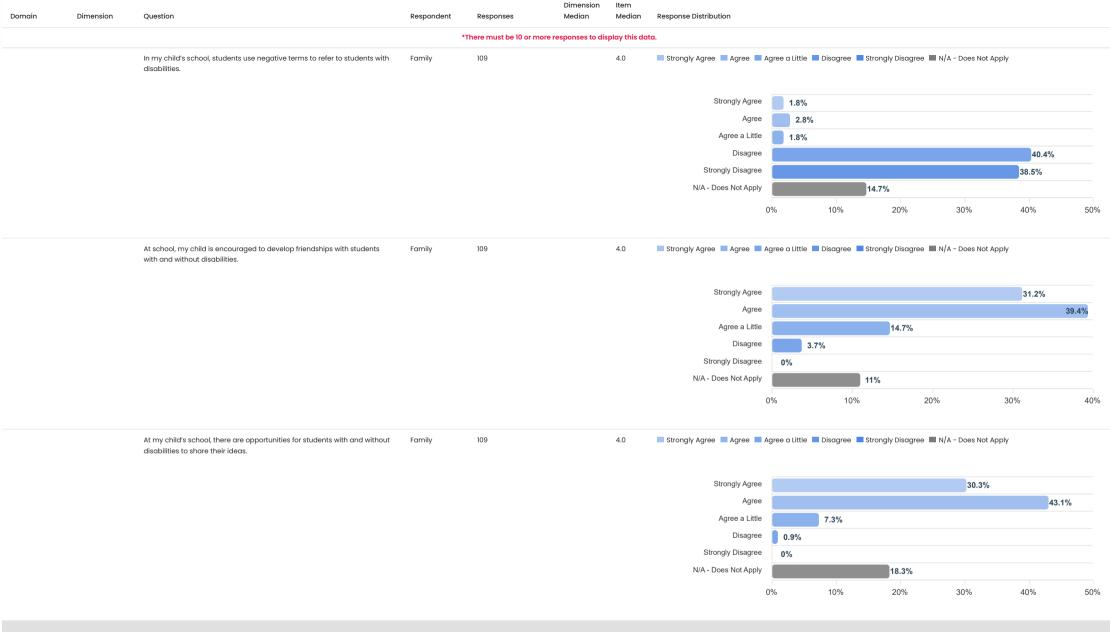


Domain	Dimension	Question	Respondent	Responses	Dimension Median	Item Median	Response Distribution			·			
				*There must be 10 or more	responses to dis	olay this dat	ta.						
		In this school, adults encourage students with and without disabilities to participate in all school activities.	Staff	62		5.0	Strongly Agree Agree A	Agree a Li	ittle Disagree S	Strongly Disagree	■ N/A - Does Not	Apply	
							Characteristic Acres						
							Strongly Agree Agree			29%		61.3%	
							Agree a Little		6.5%	29%			
							Disagree	0%	0.5%				
							Strongly Disagree	0%					
							N/A - Does Not Apply		.2%				
							C	0%	20%	4	10%	60%	80%
		In this school, adults use negative terms to refer to students with disabilities.	Staff	62		5.0	Strongly Agree Agree A	Agree a Li	ittle Disagree S	Strongly Disagree	■ N/A - Does Not	Арріу	
							Strongly Agree	1.00	0/				
							Agree	1.6					
							Agree a Little	1.0	6.5%				
							Disagree			25.8%			
							Strongly Disagree					61.3%	
							N/A - Does Not Apply	3.	.2%				
							C	0%	20%	4	10%	60%	80%
		In this school, after school activities include students with and without disabilities.	Staff	62		4.0	Strongly Agree Agree A	Agree a Li	ittle Disagree S	Strongly Disagree	■ N/A - Does Not	Apply	
							Strongly Agree				24.2%		
							Agree					37.1%	
							Agree a Little		6.5%				
							Disagree		3.2%				
							Strongly Disagree	0%					
							N/A - Does Not Apply				2	9%	
							C	0%	9%	18%	27%	36%	45%

Domain	Dimension	Question	Respondent	Responses		Item Median	Response Distribution						
				*There must be 10 or more	e responses to disp	lay this da	ıta.						
		In this school, students use negative terms to refer to students with disabilities.	Staff	62		5.0	Strongly Agree Agree A	Agree a Little	■ Disagree ■ S	trongly Disagree	■ N/A - Does Not Ap	oply	
							Strongly Agree	1.6%					
							Agree	1.6%					
							Agree a Little		11.3%				
							Disagree				29%		
							Strongly Disagree						46.8%
							N/A - Does Not Apply		9.7%				
							1	0%	10%	20%	30%	40%	50%
		In this school, there are opportunities for students with and without disabilities to share their ideas.	Staff	62		4.0	Strongly Agree Agree A	Agree a Little	■ Disagree ■ S	trongly Disagree	■ N/A - Does Not Ap	oply	
							Strongly Agree					40.3%	
							Agree					41.99	%
							Agree a Little		9.7%				
							Disagree	0%					
							Strongly Disagree	0%					
							N/A - Does Not Apply		8.1%				
								0%	10%	20%	30%	40%	50%
		People in this school work to include students with and without disabilities in all areas of school life.	Staff	62		5.0	Strongly Agree Agree A	Agree a Little	■ Disagree ■ S	trongly Disagree	■ N/A - Does Not Ap	pply	
							Strongly Agree						48.4%
							Agree					37.1%	
							Agree a Little		6.5%				
							Disagree	1.6%					
							Strongly Disagree	0%					
							N/A - Does Not Apply		6.5%				
								0%	10%	20%	30%	40%	50%









These next questions ask about the strength of the leadership at the school. Think about your experience in your school as you read each statement below. Then, select the option that best describes how much you agree or disagree with each statement. If you do not think the statement applies to you, select the option "N/A - Does Not Apply".



Domain	Dimension	Question	Respondent	Responses	Dimension Ite Median Me		Response Distribution						
				*There must be 10 or more	e responses to display	this data	1.						
		The administration at this school puts enough resources into curriculum and instructional development.	Staff	61	4.0	)	■ Strongly Agree ■ Agree ■ Agree	gree a Little	■ Disagree ■ Stron	ngly Disagree 🔳 N	/A - Does Not App	ply	
							Strongly Agree					31.1%	
							Agree					31.1%	39.3%
							Agree a Little		1	13.1%			00.079
							Disagree	0%					
							Strongly Disagree	0%					
							N/A - Does Not Apply			16.4%			
							0	0%	10%	20%		30%	40%
		The administration involves teachers in planning professional development activities.	Staff	62	4.0	)	■ Strongly Agree ■ Agree ■ Agree	gree a Little	■ Disagree ■ Stron	ngly Disagree 🔳 N	/A - Does Not App	ply	
							Strongly Agree					29	0/_
							Agree				22.6%		70
							Agree a Little				22.6%		
							Disagree			14.5%			
							Strongly Disagree	0%					
							N/A - Does Not Apply		1	11.3%			
							0	0%	7%	14%	21%	28%	35%
		Administrators at this school over-emphasize the importance of test scores.	Staff	62	3.0	)	■ Strongly Agree ■ Agree ■ Agree	gree a Little	■ Disagree ■ Strop	ngly Disagree 🔳 N	/A - Does Not App	ply	
							0						
							Strongly Agree			9.7%			040/
							Agree a Little						21%
							Disagree						22.6%
							Strongly Disagree			8.1%			.0 /0
							N/A - Does Not Apply			, - ,,-	16.1	1%	
							0	0%	6%	12%		18%	24%

Domain	Dimension	Question	Respondent	Responses		Item Median	Response Distribution						
				*There must be 10 or more	e responses to displo	ay this dat	ta.						
		The work I do at this school is appreciated by the administration.	Staff	62	4	4.0	Strongly Agree Agree A	Agree a Little	■ Disagree ■ Stro	ongly Disagree	N/A - Does Not	Apply	
							Strongly Agree						35.5%
							Agree					30.6	3%
							Agree a Little			14.5%			
							Disagree			14.5%			
							Strongly Disagree	3	.2%				
							N/A - Does Not Apply	1.6%					
							C	0%	9%	18	%	27%	36%
		I don't have enough time to give every student attention.	Staff	62	4	4.0	Strongly Agree Agree A	Agree a Little	■ Disagree ■ Stro	ongly Disagree	■ N/A - Does Not	Apply	
							Strongly Agree		8.1%				
							Agree				17.7%		
							Agree a Little			12.9%			
							Disagree					29%	
							Strongly Disagree				17.7%		
							N/A - Does Not Apply			14.5%			
							C	0%	7%	14%	21%	28%	35%
		This school is a community where adults learn from one another.	Staff	62	4	4.0	Strongly Agree Agree A	Agree a Little	■ Disagree ■ Stro	ongly Disagree	■ N/A - Does Not	Apply	
							Strongly Agree				30.6%	6	
							Agree						46.8%
							Agree a Little			16.1%			
							Disagree	3.29	%				
							Strongly Disagree	0%					
							N/A - Does Not Apply	3.20	%				
							(	0%	10%	20%	30%	40%	50%

Domain	Dimension	Question	Respondent	Responses		Item Median	Response Distribution						
				*There must be 10 or more	e responses to displ	ay this da	ita.						
		This school tries to include all families in the school community	Staff	62		5.0	Strongly Agree Agree A	Agree a Little	e Disagree Si	trongly Disagree	N/A - Does Not A	Apply	
							Strongly Agree						50%
							Agree				3	33.9%	
							Agree a Little		8.1%				
							Disagree	1.6%					
							Strongly Disagree	0%					
							N/A - Does Not Apply		6.5%				
							(	0%	10%	20%	30%	40%	50%
		This school's policies are equitable.	Staff	62		4.0	Strongly Agree Agree A	Agree a Little	e Disagree S	trongly Disagree	N/A - Does Not A	Apply	
							Strongly Agree					40.3%	
							Agree			24	4.2%		
							Agree a Little		11.3%				
							Disagree		11.3%				
							Strongly Disagree	0%					
							N/A - Does Not Apply		12.9	9%			
							(	0%	10%	20%	30%	40%	50%
		This school's leaders value diversity.	Staff	62		4.0	Strongly Agree Agree A	Agree a Little	e Disagree Si	trongly Disagree	N/A - Does Not A	Apply	
							Strongly Agree						38.7%
							Agree					33.	.9%
							Agree a Little			17.7%	<b>/</b> 6		
							Disagree	0%					
							Strongly Disagree	3	3.2%				
							N/A - Does Not Apply		6.5%				
							(	0%	10%	20	%	30%	40%



Domain	Dimension	Question	Respondent	Responses		Item Median	Response Distribution							
				*There must be 10 or more	e responses to displ	ay this da	ta.							
		Staff in this school help others with instructional issues.	Staff	61		4.0	Strongly Agree Agree A	Agree a Little	e Disagree	Strongly Dis	agree III N/A -	Does Not Apply		
							Strongly Agree				29.5%			
							Agree						5	2.5%
							Agree a Little		6.6%					
							Disagree	3.3	3%					
							Strongly Disagree	0%						
							N/A - Does Not Apply		8.2%					
							C	0%	10%	20%	30%	40%	50%	60%
		Staff in this school contribute to student success.	Staff	62		5.0	Strongly Agree Agree A	Agree a Little	e Disagree	Strongly Dis	sagree <b>II</b> N/A -	Does Not Apply		
							Strongly Agree							56.5%
							Agree					38.7%		
							Agree a Little	0%						
							Disagree	0%						
							Strongly Disagree	0%						
							N/A - Does Not Apply	4	1.8%					
							C	0%	10%	20%	30%	40%	50%	60%
		Staff in this school share ideas at staff/faculty meetings.	Staff	62		4.5	Strongly Agree Agree A	Agree a Little	e Disagree	■ Strongly Dis	sagree N/A-	Does Not Apply		
							Strongly Agree							48.4%
							Agree					29%		
							Agree a Little		9.79	%				
							Disagree		8.1%					
							Strongly Disagree	1.6%	_					
							N/A - Does Not Apply		2%					
							C	0%	10%	20%	/6	30%	40%	50%

Domain	Dimension	Question	Respondent	Responses	Dimension Median	Item Median	Response Distribution					
				*There must be 10 or mo	re responses to di	splay this do	ata.					
		Staff conflict happens often at this school.	Staff	62		4.0	Strongly Agree Agree Agree	gree a Little 🔳 Disag	ree Strongly	Disagree N/A - Doe	s Not Apply	
							Strongly Agree	3.2%				
							Agree		11	.3%		
							Agree a Little				22.6%	
							Disagree					30.6%
							Strongly Disagree				24.2%	
							N/A - Does Not Apply		8.1%			
							01	%	8%	16%	24%	32%
		When staff conflict happens at this school, it is managed effectively.	Staff	62		3.0	Strongly Agree Agree Agree Ag	gree a Little 📕 Disag	ree Strongly	Disagree N/A - Doe	s Not Apply	
							Strongly Agree			12.9%		
							Agree				22.6%	
							Agree a Little				19.4%	
							Disagree			12.9%		
							Strongly Disagree		6.5%			

N/A - Does Not Apply

0%

6%

12%

18%

25.8%

30%

24%